

ACTIVITY REPORT 2017



2017 Activity Report

BCMaterials 2017 Activity Report

PRESENTATION LETTER

04/05

ORGANIZATION & MANAGEMENT

08/13

PEOPLE 14/18

RESEARCH

19/34

New Equipment

Research Lines

Agreements with Spanish and Foreign Research Institutions

On-going and new Research Projects

DISSEMINATION OF RESULTS

35/38

Organization of Conferences

Invited Talks and Seminars

Other dissemination activities

2017 IN PICTURES 39/41

HIGH LEVEL EDUCATION

42/45

Master

Doctorate

Summer School

Summer Internships

OTHER ACTIVITIES
46/47

Large facilities experiments

Other


MAIN RESEARCH PRODUCTION IN 2017

48/58

Selected Conference Contributions

Publications

Patents



Manu Barandiaran

PRESENTATION LETTER

We have a dream...make such a material as dreams are made on!

I have the pleasure to present the 2017 annual activity report of BCMATERIALS, the last one during my scientific direction. It is, therefore, my farewell, as my time in starting the centre has already come to an end.

I want to thank the continuous effort and efficient work of our researchers and staff, in these years, which have achieved a steady value of the quantity and quality of the scientific production, in the upper rank of productivity among local and European centres. Next year the new scientific director of the centre will be Ikerbasque professor, Senentxu Lanceros, selected by our International Scientific Advisory Committee from a list of over 20 international candidates of the highest quality.

During this year we finally moved to the Scientific Park, located in the University of the Basque Country Campus of Leioa, and more research projects, including two European ones, have started. Our activity is now well recognized all around the world and new researchers are approaching us to establish new collaborations and to incorporate in our team.

During 2017 we welcome a new Ikerbasque professor and ERC winner, Dr Shahzada Ahmad, and a new Marie Curie fellow, Dr Txema Porro, as well as other qualified pre and postdoctoral researchers.

At the same time, the alignment of BCMATERIALS with the productive priorities of the Basque Country fulfils one of the objectives of the creation of BCMATERIALS and we are certainly contributing to the society, as stated in our motto: "New Materials for a Better Life".

I hope you will enjoy this report, as we did when working in the projects and activities described.

Montant

Manu Barandiaran Scientific Director Derio, February 27th, 2017

BCMaterials is committed to be an international reference center for research in the area of functional & active materials and nanomaterials.

> IEEE Summer School. Outing to Guggenheim Bilbao Museum



ORGANIZATION AND MANAGEMENT

FUNDACIÓN BCMATERIALS - BASQUE CENTER FOR MATERIALS, APPLICATIONS AND NANOSTRUCTURES - is a strategic initiative of the Basque science system, whose key drivers are Ikerbasque, the Basque Foundation for Science, and the University of the Basque Country, UPV/EHU.

BCMATERIALS was created with the objective of establishing a center for cutting-edge research under international quality standards in the area of materials science, which is one of the key priorities of European, Spanish and Basque strategic research programs.

BCMATERIALS made sense based on existing groups of excellence in materials science at the University of the Basque Country. The Center provides a number of advantages that improve, the visibility, quality and productivity of these groups and boosters the scientific research in materials science in Biscay, providing a instrument for knowledge transfer of materials research to the Basque society.

ORGANIZATION AND MANAGEMENT

Mission, Vision, Values

The key elements of the strategy of BCMATERIALS are defined in its mission, vision and values, below:

Mission

Our mission is to develop high-quality interdisciplinary research in functional and active Materials with advanced Mechanical, Thermal, Electric, Magnetic and Optical properties, from basic aspects to applications, in close collaboration with research groups in Materials Science at the University of the Basque Country (UPV/EHU) in Biscay, while high-level post-graduate training in new materials.

Vision

BCMaterials is committed to be an international reference center for research in the area of functional & active materials and nanomaterials.

Values

Reference values assumed by BCMATERIALS are:

- » Commitment to the Principles of Excellence.
- » Transparency, effectiveness and efficiency in resource management.
- » Compliance with the "European Charter for Researchers".
- » Quest for maximum return to the society and contribution to sustainability.

Board os Trustees

The Board of BCMATERIALS FUNDAZIOA is its highest representation, administration and governing authority. It is composed by six members, from the Basque Government, Ikerbasque and the University of the Basque Country (UPV/EHU). At present these members are:

President:

» *VICE-CHAIRMAN OF IKERBASQUE:* Adolfo Morais Ezquerro, Vice-Minister for Universities and Research, Basque Government.

Vicepresident:

» VICE-CHANCELLOR FOR RESEARCH AT THE UPV/ EHU: José Luis Martín González.

Secretary:

» GENERAL SECRETARY OF THE UPV/EHU: Pedro Maria Iriondo Bengoa.

Chairs:

- » SECRETARY OF IKERBASQUE: Amaia Esquisabel Alegría, Director of Research, Basque Government.
- » VICE-CHANCELLOR FOR OUTREACH AND TRANSFER AT THE UPV/EHU: Arturo Muga Villate.
- » Scientific Director of the Ikerbasque Executive Committee: Fernando Cossio.

The direction of BCMATERIALS meets at least twice a year wit the board of trustees to discuss scientific and administrative progress. Also, budget forecast, and actual expenses need approval from the board of trustees.

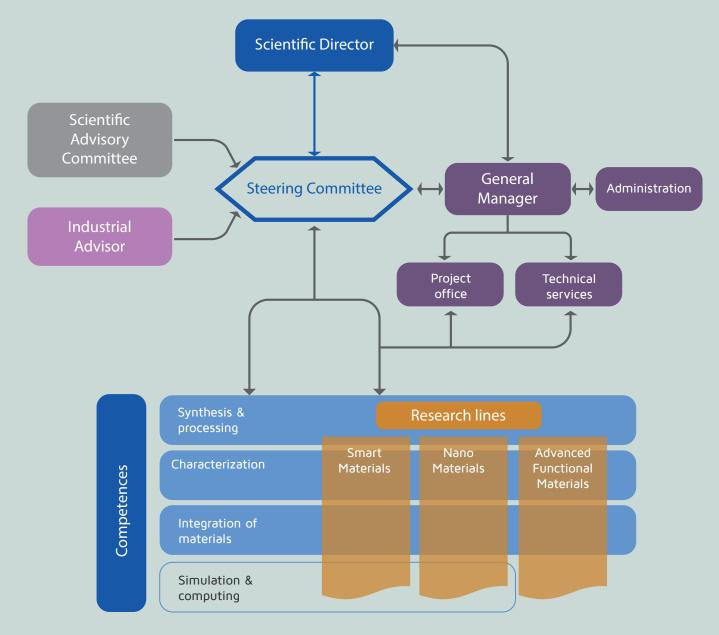


Figure 1: Organization Breakdown structure of BCMaterials



PERMIT

Martina Casiano building

Management

The organization of the Center is showed in the figure on the previous page (FIGURE $N^{\circ}1$).

The Steering Committee is the main executive body of the center presided by the Scientific director and assessed by the International Scientific Advisory Committee (ISAC) and the industrial advisor, already described in section 2.2.3. Internationalization plan and 2.2.6

Composition and role of the Steering Committee: this Committee is composed for the Principal Investigators of the different lines of the center and the responsible of each of the transversal competences. It meets every two months and whenever a decision has to be taken and supervised the quality of the research and the personal hiring. All proposals for projects, equipment and hiring positions in BCMATERIALS must be approved by the Steering Committee before the effective application or hiring takes place.

The Steering Committee appoints a commission for selecting and report about all presented proposals to the Steering Committee, before making the final decision.

The Selection and Evaluation Commission (SEC) is composed by a senior researcher of each of the main lines of BCMATERIALS, plus the Scientific Director or the person he (she) commissions.

At present the research lines represented are:

- 1. Smart Materials
- 2. Nanostructured Materials
- 3. Advanced Functional Materials.

People in the present SEC are:

- » Luis Lezama (Professor of Inorganic Chemistry)
- » M^a Luisa Fdez-Gubieda (Professor of Applied Physics)
- » Senen Lanceros (Ikerbasque Research Professor)
- » Scientific Director: Manu Barandiaran

The SEC examines all proposals according to the strategic objectives and commitment of excellence of BCMATERIALS.

Other bodies in the organization are:

- » The Research Integrity Committee has been put forward in February 2015 and is composed by a representative of the PhD researchers, another of the post doctoral, one of the experienced and chaired by the Scientific Director. Its role is to act as a constative body for the implementation and surveillance of the code of good scientific practice, as well as to mediate and resolve all conflicts that can arise from the inobservance of such code.
- » A trade union representative has been elected and the negotiation for a workers' statute is in course.

Quality program EURAXES documentation has been presented in 2017, and we expect to obtain the "logo" in 2018.

From an operative perspective, researchers are grouped around a research line, with a research line head, and teams are formed to develop a specific project, so the composition of each team is variable. The lead researchers belonging to each research line and involved in the projects, currently supervise posdosctoral and PhD researchers.



NEW MATERIALS FOR A BETTER LIFE!

PEOPLE

<u>Scientific Director:</u> José Manuel Barandiaran <u>General Manager:</u> Naiara Elejalde <u>Administrative Staff:</u> Iñaki Serna (Administration and Accounting Manager) David Serrano (Managemenet Assistant) <u>Technical Staff:</u> Juan Ignacio Tel (IT Manager)

<u>Academic Members (26)</u> Prof. Maribel Arriortua Prof. María Luisa Fernández-Gubieda Prof. José Ángel García Prof. Juan Manuel Gutiérrez Prof. Luis Manuel León Prof. Fernando López-Arbeloa Prof. Luis Lezama Dr. Alicia Muela Dr. Begoña Bazán Dr. Alfredo García Arribas Dr. Ana García Prieto Dr. Izakun Gil del Muro Dr. Aintzane Goñi Dr. Jon Gutiérrez Dr. José S. Garitaonandia Dr. José Luis Vilas Dr. Maite Insausti Dr. Galina Kurlyandskaya Dr. Leyre Perez Dr. Alazne Peña Dr. Esperanza Diaz

Dr. Gotzone Barandika Dr. Verónica Palomares Dr. Patricia Lazpita Dr. Erlantz Lizundia Dr. Leire Ruiz Rubio

Ikerbasque Professors (4) Prof. Volodimir Chernenko Prof. Rafael Morales Pro. Senentxu Lanceros Prof. Shahzada Ahmad

> <u>Senior Researcher (1)</u> Dr. Samrana Kazim


<u>MSCA – Individual Fellows (2)</u> Dr. Catarina Lopes Dr. Jose Maria Porro

Post docs from BCMaterials (15) Dr. Javier Alonso Dr. Roberto Fernández Dr. Eduardo Fernández Dr. Daniel Salazar Dr. Cristina Echevarria Dr. Rajasekhar Madugundo Dr. Ikerne Etxebarria Dr. Alberto Maceiras Dr. Oihane Kistiñe Arriortua Dr. Arkaitz Fidalgo Marijuan Dr. Imanol Landa Medrano Dr. Paula Sanchez Fontecoba Dr. Clara Maria Garcia Astrain Dr. Andoni Lasheras Aransay Dr. Manuel Salado Manzorro

<u>Other post docs (4)</u> Dr. Ana Abad Dr. Pablo Alonso Dr. Jorge Feuchwanger Dr. José Manuel Laza

Pre docs from BCMaterials (19) MSc. Nuria Garcia MSc. Maite Goiriena MSc. Xabier Lasheras MSc. Jagoba Martin MSc. Ariane Sagasti MSc. Maite Goiriena MSc. Anabel Pérez-Checa MSc. Andrés Martín-Cid MSc. Irati Rodrigo MSc. Ana Maria Schönhöbel MSc. Nelson Castro Fernandes MSc. Sofia Dominguez Gil MSc. Ander Reizabal Lopez-Para MSc. David Gandia Aguado MSc. Paula Gonzalez Saiz MSc. Jesus Cristian Mendes Felipe MSc. Irene Aizpitarte Moran MSc. Liliana Sofia Correia Fernandes MSc. Virginia Vadillo Lacasa

> <u>Other pre docs (5)</u> MSc. Iraultza Unzueta MSc. Laura Bravo MSc. Nastasia Soriano MSc. Beatriz Mora MSc.David Muñoz



Director José Manuel , Barandiaran

Magnetoelasticity and Magnetotransport; Gigant Magnetoimpedance; Magnetic Sensors y actuators; Amorphous and nanocrystalline Magnetic Materials; Nanogranular and Oxide Magnetorresistant Materials; Ferromagnetic Shape Memory Alloys.



General Manager Naiara Elejalde

PhD in Applied Physics; R&D in the industry especially related the development of new sensors; Managing and coordinating multidisciplinary teams; Interface between industry and academia.



Financial and administrative manager Iñaki Serna

PhD in Science and Technology by the University of the Basque Country (UPV/EHU). Master in Business Administration (MBA) by the University of the Basque Country (UPV/EHU). General manager in plastics processing companies and automotive



Management Assistant

David Serrano Purchasing of scientific supplies &

contact with related vendors



IT Manager Juan Ignacio Tel

IT specialist: systems & network lministration and security; purchasing of equipment & supplies; software licensing; technical support.



Senior Research Associate

María Isabel Arriortua

Crystal engineering; X-ray and neutron scattering; Structure study; Materials for fuel cells and batteries; Crystal structure and properties relationship; Project management.



Senior Research Associate

María Luisa Fernández-Gubieda Magnetic characterization; X-ray absorption spectroscopies; Magnetic nanoparticles; Magnetotactic bacteria; Biomedical application of magnetoson



Senior Research Associate

José Ángel García

Hyperthermia magnetic applicators; Positron annihilation spectroscopy; PAS.



Senior Research Associate

Juan Manuel Gutiérrez Inorganic synthesis; Single crystal X-ray diffaction.



Senior Research Associate Luis Manuel León

Synthesis and characterization of new polymeric materials.



Senior Research Associate

Fernando López – Arbeloa

UV/Vis absorption spectroscopy; Fluorescence (steady-state and time-correlated) spectroscopy; Linear-polarized light spectroscopy



Senior Research Associate

Luis Lezama

EPR spectroscopy; Magnetic characterization; Materials Chemistry.



Senior Research Associate

Alicia Muela Survival strategies of enteric

bacteria in the aquatic systems; Magnetotactic bacteria; Synthesis of magnetic nanoparticles in bacteria and their applications.

Senior Research Associate

Jon Gutiérrez

Magnetic materials characterization

at the macro- and micro-scale;

Applications of magnetic materials.



Senior Research Associate

Begoña Bazan Solid coordination frameworks (SCF), hydrothermal synthesis; X-ray diffracion; Crystal structures; Structural analysis.



Senior Research Associate

Alfredo García Arribas Thin film technologies; Micro- and nano-patterning; Integration of materials for applications.



Senior Research Associate

Ana García Prieto Magnetic nanostructures; Magnetic characterization of materials; Structural determination by

synchrotron radiation techniques.



Senior Research Associate

Izaskun Gil del Muro





Senior Research Associate

Leyre Pérez Polymeric multilayers: Polymers

modification; Stimuli responsive polymers; Coordinating work teams and research.



Senior Research Associate

Iosé, S. Garitaonandia

Study of the magnetic nanostructures and magnetic mesoscopic systems using element selective techniques such as Mössbauer spectroscop and synchrotron and neutron techniques.



Senior Research Associate

Jose Luis Vilas

Synthesis and characterization of polymeric materials, focusing in polymeric materials and composites with smart properties; Synthesis of biocompatible polymers; Polymers from renewable sources.



Senior Research Associate

Maite Insausti Soft chemistry routes for preparation of inorganic materials; Thermogravimetry. X ray diffraction. Electronic Microscopy



Transmission Electronic Microscopy.

Senior Research Associate

Galina V.

nanomaterials



Aintzane Goñi

Synthesis of nanostructured inorganic materials such as transition metal oxides, phosphates and composites; Spectroscopic and magnetic characterization; Electrochemical study of lithium ion batteries







Senior Research Associate

Alazne Peña

Synthesis of sodium vanadium fluorophosphates; X-ray diffraction analysis (patternmatching and Rietveld); Morphological characterization; Electrochemical study of electrodic materials.



Senior Research Associate

Esperanza Díaz Thermal Analysis; Scanning Electron Microscopy; Mechanical Property.



Senior Research Associate

Gotzone Barandika Coordination chemistry; X-ray

diffraction; Crystal structure, ostructure; Electronic microscopy (SEM and TEM); Magnetic properties: DFT calculations; Topology; Synthesis methods; Pulvimetallurgy, catalysis, mechanical properties; Management models; Innovation in education.



Senior Research Associate

Verónica Palomares Synthesis of new materials;

Solid state chemistry; X-ray diffraction; Electrode preparation; Electrochemistry; Battery testing.



Senior Research Associate

Patricia Lázpita

Ferromagnetic shape memory alloys; Neutron and x-ray scattering; Magnetic properties and electrical transport.



Senior Research Associate

Erlantz Lizundia

Polymer synthesis and processing technologies; Thermal characterization (DSC, TGA); Mechanical characterization. Optical characterization; Structural determination: X-ray diffraction, FTIR, XPS, SEM, TEM, AFM.



Senior Research Associate

Leire Ruiz Rubio

Synthesis and characterization of polymeric materials; Thermal properties and degradation (DSC, TGA, DMTA..); Surface modification and characterization (XPS, SEM, AC, TEM.).



Ikerbasque Professor

Volodymyr Chernenko

Responsible for research line of BCMaterials: Magnetic Shape Memory Alloys as Active (smart) multifunctional materials; Preparation of national and EU projects; Supervising PhD students.



Ikerbasque Professor

Rafael Morales

Nanopatterning (electron beam and interference lithography); Thin film deposition; Magnetic nanostructure characterization.



Ikerbasque Professor

Senentxu Lanceros Smart and functional materials and devices for sensors and actuators; Energy and biomedical applications.



Ikerbasque Professor

Shahzada Ahmad

Advanced materials development for energy conversion; Conservation storage materials application.



Senior Research Associate

Samrana Kazim

Electro-optical characterization of organic semiconductors, perovskite and nanocomposites; Thin film deposition by vaccum thermal evaporation and by wet chemistry; Synthesis of plasmonic metal nanoparticles, conducting polymers.



Individual Fellows

Catarina Lopez Electroactive polymer composites; Dielectric Spectroscopy.

Senior Research Associate

Cristina Echevarria

Synthesis by arc melting or melt

spinning, thermal annealing (for crystallization); Structural

characterization: Magnetic

characterization; Mössbauer,

neutron diffraction; Diffusion of results in conferences and

publications in peer-reviewed

journals.



Individual Fellows

José María Porro

Electron Beam Lithography; Electron Beam Evaporation/Sputtering Deposition; Scanning Electron Microscopy; Atomic/Magnetic Force Microscopy; Magneto-Optic Kerr Effect Microscopy/Magnetometry; SQUID magnetometry; Python programming; X-Ray Magnetic Circular Dichroism



Research Associate

Rajasekhar Madugundo

Hard and soft magnetic materials; Preparation of materials by arc-melting, induction-melting, melt-spinning, mechanical-milling, mechanical alloying...; Processing of materials under high magnetic fields; High field superconducting magnets; Materials characterization: structure and ructure characterization micr



Research Fellow

Javier Alonso

Nanomagnetism: Thin film deposition (sputtering and PLD); Structural characterization (XAS, XRD, TEM-SEM, AFM); Magnetic hyperthermia; Data analysis, fitting, and simulations; Synchrotron experiments.

Research Associate

Ikerne Etxebarria

Organic electronics –Organic

photovoltaics & Organic light emitting diodes; Thin Film

deposition: Inkjet printing, Spray coating, Spin coating, Dr. Blading, Sputtering, PVD; Photolithography;

3D printing.



Research Associate

Roberto Fernández

diffraction; Crystal structure solution and refinement. Crystallographic databases; Hydrothermal synthesis: IR and



Research Associate

Alberto Maceiras

Magnetoelectric nanocomposites

Battery Separators.

Technics: DSC, TGA, FTIR, GPC, RMN, Poling, Electrospinning, Battery testing; Simulation: Molecular dynamics using Materials Studio software; Polymer synthesis; Piezoelectric Polymers;



Research Fellow

Eduardo Fernández

Micro and Nano patterning: Magnetic characterization; High frequency measurements; Magnetic sensors; Finite elements magnetic simulations.



Research Associate

Oihane Kistiñe Arriortua

Technics: DSC, TGA, FTIR, DLS; Nanoparticles synthesis; Magnetic nanoparticles; Peptide functionalization: Citotoxicity,



Research Associate

Daniel Salazar

Single-crystal growth by floating zone method; Magnetic properties and electrical transport; Instrumentation design and engineering.



Research Associate Arkaitz Fidalgo-

Marijuan

Single crystal and powder X-ray diffraction; Crystal structure solution and refinement; IR and Raman spectroscopies; Thermal properties of materials; Catalytic activity measurements; DFT calculations.

Single crystal and powder X-ray







Research Associate

Imanol Landa Medrano Electrochemical impedance

spectroscopy; Cyclic voltammetry; Chronoamperometry; Chronovoltammetry; X-ray diffraction; Raman spectroscopy;

Redox mediators.



Research Associate

Paula Sánchez Fontecoba

Synthesis of organic and carbonaceous materials; Chacterization techniques: FTIR, XRD, SEM, BET; Raman spectroscopy; TGA-DSC and electrochemical testing (galvanostatic cycling and cyclic

voltammetry).

Research Associate

Clara María Garcia Astrain

Biomaterials; Materials for biomedical applications; (nano) composite materials; (bio) polymer funcionalization, click chemistry; Techniques; Rheology, Nuclear Magnetic Resonance, Scanning Electron Microscopy, Thermogravimetric Analysis...



Research Associate

Andonio Lasheras Aransay

Magnetic Materials; Magnetoelectric laminated composites and their applications; Magnetic and magnetoelastic characterization; Piezoelectric materials: Dielectric characterization.



Research Associate

Manuel Salado Manzorro

Atomic force microscopy (AFM); X-Ray difractogram (XRD); Optical measurements (J-V curves); Quantum efficiency (QE); Impedance Spectroscopy (IS); Differential scanning calorimetry (DSC); Scanning electron microscopy (SEM); Fabrication of solar cell devices (pervoskite based).



Research Student

Nuria Garcia Thermal characterization; Shape memory properties



Research Student

Andrés Martín-Cid

Powder X-ray diffraction; DSC, TG/DTA, SEM, TEM, VSM,



Research Student

Maite Goiriena

Nanopatterning by Selfassembling; Reactive Ion Etching; Micropatterning by Photolitography; Characterizing magnetic structures by MOKE, VSM, AFM/MFM and SEM



Research Student

Xabier Lasheras

Synthesis of magnetic nanoparticles; Polymer coating; Surface modification of NPs, cell cultures; EMR, DLS, XRD, VSM, SQUID, TG, SEM, TEM; Magnetic hyperthermia



Research Student

Jaboba Martin

and hydrothermal synthesis: Single cristal and Powder X-Ray Diffraction; FT-IR, EPR, Thermogravimetric (TG/ DTA/DTG); Photoluminiscent measurements; Spin coating.



Experience in both classical



Research Student

Ariane Sagasti DSC, TGA, FTIR, UV-Vis; Spincoating, RMN; Polymer synthesis; Mechanical polymer properties: pH and temperature responsive behaviour of hydrogels





Research Student

Irati Rodrigo

Characterization of the magnetic properties of nanoparticles by AC netometer. VSM and SOUID: In vivo studies of the application of magnetic hyperthermia in animal models in order to test the efficacy of the treatment.



Research Student

Ana Maria Schönhöbel XRD, VSM, SEM; Mössbauer scopy; Data analysis, fitting Spect and MC simulation



Research Student

Sofia Dominguez Gil

FTIR, UV-Vis, BET, DLS; Solid NMR & NMR; Electrochemical techniques; Sol-gel synthesis.



Research Student

Ander Reizabal

properties for polymeric systems; Thermical characterization techics (DSC and TGA) and mechanical charactyerization technics (DMTA).



Research Student

David Gandia Aguado

Structural, Magnetic and Biological techniques, including Cell Manipulation; Scanning and Transmission Electron Microscopies (SEM and TEM); Vibrating Sample and SQUID Magnetometry (VSM and SQUID); Magnetic Hyperthermia



Research Student

Paula Gonzalez Saiz Techniques: SEM, DRX, SQUID, TGA



Research Student

Nelson Castro Fernandez

Developing the 3D model and interface electronics of an electromechanical bioreactor and magnetic bioreactor for cell stimulation; Instrumentation and data communication and analysis for printed sensor arrays; 3D printing of smart materials and electronics; and electroactive inks printing optimization.



Research Student lesus Cristian Mendes Felipe

Stereolithography of UV curable resins, thermal and mechanical characterization: DSC, TGA-FTIR, DMTA.



Research Student

Irene Aizpitarte Moran

DLS, FTIR, UV-Vis; Raman, Cell culture, PCR; Cytometry; Electrophoresi; Chromatography; Western Blotting; Cells transfection



Research Student

Liliana Sofia Correia Fernandes

Theoretical simulation of smart materials properties and response; Multifunctional materials synthesis and characterization (morphological, thermal, electrical and magnetic); Device fabrication and characterization based on the developed smart and multifunctional

materials





Research Student

Virginia Vadillo Lacasa

Magnetic nanoparticles synthesis by chemical and physical methods; Nanoparticules characterization (SEM, TEM, XRD, DLS, VSM); Design and characterization of magnetorheological fluids.

18









RESEARCH

RESEARCH

New Equipment



A new complete system consisting of small vacuum chamber, rack system, high vacuum pumping system, and 6 kW RF generator has been purchased for production of rapidly solidified amorphous or nano- crystalline ribbons by ejection of the melt onto a solid copper spinning wheel. Cooling rates 105 to 106 K/sec. and typical thickness of the ribbons between 20 and 60 µm can be achieved.

The apparatus will be used in current projects as NOVAMAG, (EU H2020) related to nanostructured permanent magnets; FUNSAFE (MAT2014, MINECO), dealing with Magnetic Shape Memory Alloys for actuation, magnetocalorics and other applications; BIDMAG (MSCA Individual Fellowship) which develops magnetoelastic resonance sensors for bacteria, and ACTIMAT and SIMAM (Elkartek and Hazitek programs from the Basque Government) intending to develop new magnetoelastic materials and sensors for Structural Health Monitoring.

LAUE Diffractometer

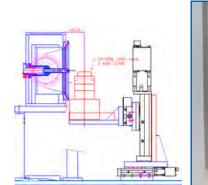
A complete system consisting of goniometer X-Y-Z displacement system, CCD camera and software has been installed in a former X-Ray generator with Mo anode, in collaboration with the Department of Solid State Physics (UPV/EHU). The new system will allow determination of the quality, extension and orientation of metallic single crystals, and will be used for single crystal developed in the projects NOVAMAG, (EU H2020) dealing with novel phases for permanent magnets and FUNSAFE (MAT2014, MINECO) with Magnetic Shape Memory Alloys.



General view of the melt spinner.



Detail of the vacuum chamber, crucible and spinning wheel






Scheme of the new LAUE diffractometer (Left). View of the goniometer (Right)



Tilting furnace



3D Printer

10

3D printer

MINECO).

Independent dual extruder system allowing to print two different materials in a single structure. The application ranges from the development of multifunctional smart templates for scaffolds to the development of smart functional materials and structures.

Tilting Annealing furnace

For annealing and tempering by quenching in air or some liquid. The complete system include the furnace, heating regulation, vacuum and controlled atmosphere system, etc. It will be used for single crystal and bulk alloys treatments, in the projects NOVAMAG, (EU H2020) and FUNSAFE (MAT2014,

orms of esistive a solid onment terial is duced.



Thermal evaporator

Thermal evaporator

It is one of the simplest forms of PVD and typically uses a resistive heat source to evaporate a solid material in a vacuum environment to form a thin film. The material is heated in a high vacuum chamber until vapor pressure is produced. The evaporated material, traverses the vacuum chamber with thermal energy and coats the substrate. Thermal evaporation will be applied to deposit metallic contact layers for thin film devices.



Potenciostat


Potenciostat

Electronic equipment is to able doing the measurements of electrical potential and the current intensity in the electrolytic cells. The equipment has a direct application in the electrochemistry impedance spectroscopy field "EIS" and to study possible charge recombinations on the solar devices.

Solar simulator

The purpose of the solar simulator is to provide a controllable indoor test facility under laboratory conditions, used for the testing of solar cells.

Oriel Solar Simulators provide the closest spectral match to the sun available from any light source. The Class AAA Sol3A Series meets all industry standards for testing of PV materials.



Solar simulator

Research Lines



Shape memory alloys and polymers, active surfaces, multiferroics, piezoelectric, magnetostrictive and magnetoresistant, magneto- and elasto- caloric materials, as well as others that appear as interesting for industrial applications. MAGNETIC SHAPE MEMORY ALLOYS. Prof. Volodymyr Chernenko SHAPE MEMORY POLYMERS (SMPs). Dr. José Luis Vilas

ELECTROACTIVE POLYMERS. Ikerbasque Prof. Senentxu Lanceros

B Nanostructured Materials Mainly in the form of particles synthesized by chemical and biological routes and patterned thin films.

MAGNETIC NANOPARTICLES FOR BIOMEDICAL APPLICATIONS. Prof. Maite Insausti MAGNETIC NANOPARTICLES BIOSYNTHESIZED BY MAGNETOTACTIC BACTERIA. Prof. M^a Luisa Fdez-Gubieda

NANOSTRUCTURED DISCS FOR BIOMEDICAL APPLICATIONS. Prof Alfredo García-Arribas

NANOSTRUCTURED THIN FILMS AND MULTILAYERS. Prof. Rafael Morales

NANOPOROUS MATERIALS. Prof. Maribel Arriortua

C Advanced functional materials Advanced functional materials for sensors, energy and other specific applications. ADVANCED MATERIALS FOR BATTERIES AND FUEL CELLS. Prof. Luis Lezama MATERIALS FOR PERMANENT MAGNETS. Prof. Jose Manuel Barandiaran

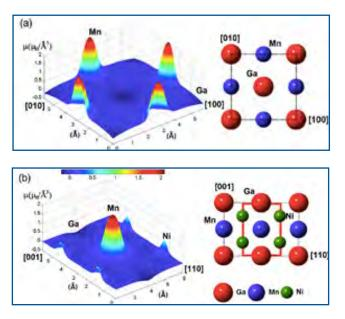
FUNCTIONAL MEMBRANES. Prof. Senentxu Lanceros MATERIALS FOR MAGNETOIMPEDANCE SENSORS

MAGNETOELECTRIC MATERIALS Prof. Jon Gutiérrez



Magnetic nanoparticles and instrumentation for Hyperthermia





Spin density maps in the (001) and (-110) planes of a Ni52Mn26Ga22 single crystal (PRL 119, 2017)

Topic: Magnetic Shape Memory Alloys

(Ikerbasque Prof. Volodymyr Chernenko)

DESCRIPTION: Heusler-type magnetic SMAs have been under intense development during the last decade as novel multifunctional materials. Ferromagnetic FSMAs (Ni-Mn-Ga(Al), Ni-Fe-Ga(Al), Co-Ni-Ga(Al), Fe-Pt, Fe-Pd) could be used as replacement of multi-component actuators by a single element working as a machine under application of external magnetic field (e.g., linear motor). In addition, metamagnetic memory alloys, MetaSMAs (Mn-rich Ni-Mn-(In,Sn,Sb) and derivatives), could be used as refrigeration in solid state cooling machines. A key property of MSMAs is that due to a very high power density, they keep their advanced functionality down to micro-(nano) scale, opening up unknown applications to date. An indicator of their industrial growing interest is the number of companies dealing with applications of bulk FSMAs: ETO MAGNETIC GmbH, Stockach, Germany. FSMA-based motionless micropumps are produced by a spin-off company at Boise State University, Idaho, USA.

Main scientific results:

- » In thin films of FMSMAs and MetaMSMAs nanotwins are interacting ferromagnetically for the former and antiferromagnetically for the latter.
- » Magnetomechanical behavior of MetaMSMAs is governed by the volume magnetoelastic interactions.
- » Experimental and theoretical evidences are obtained in NiFe(Co)Ga FSMA that the hysteresis of MT is controlled by closeness to the critical point, the defects play minor role.
- » Thermal actuation of NiMnGa/Si bimorphs depends on geometrical factors of constituents.
- » Magnetocaloric effect in NiMnSn(Fe) MetaMSMAs can be tuned by Fe doping.

Representative publications:

Phys. Rev. B 95, 024422 (2017), Phys Rev. Letters 119, 155701 (2017)



Topic: Shape Memory Polymers (SMPs)

(Dr. José Luis Vilas)

DESCRIPTION: Are polymeric materials that return from a deformed state to their original (permanent) shape induced by an external stimulus (trigger), such as a temperature change. This versatility makes SMP ideal for applications as dynamic configurable parts, deployable components, and inexpensive, reusable custom molds.

Main scientific results:

- » Shape memory effect has been demonstrated in PCO cross-linked with dicumyl peroxide and gamma radiation. The later results in noncytotoxic materials.
- » Shape memory behavior has been correlated with changes in the free volume by positron annihilation spectroscopy.
- » Hydrophobicity (wettability) of a micropatterned polymeric surface has been controlled by means of the thermally induced shape memory effect.

Representative publication:

Polymer 2017, 109, 66-70.

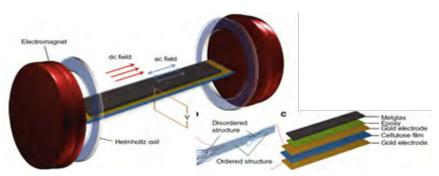
Topic: Electroactive Polymers

(Ikerbasque Prof. Senentxu Lanceros)

DESCRIPTION: Are polymers that exhibit a change in size or shape under an electric field, while sustaining large forces. In several areas, including magnetoelectric, piezoelectric and piezoresistive materials, contributions have been achieved from the basic development and understanding of materials to practical application demonstrations: Demonstration of the use of piezoelectric natural polymers for the development of magnetoelectric materials and applications. In this area, it has been demonstrated the suitability of magnetoelectric composites for applications, by developing magnetic field and current sensors. Further, piezoresisive ink formulations have been developed and sensors have been printed. Finally, piezoelectric and magnetoelectric effects have been demonstrated to be suitable for tissue engineering strategies.

Representative publications:

Nature Comm. 18, 38 (2017) (IF: 12.124); IEEE Trans on Industrial Electronics (2017), 64(6), 4928 – 4934, (IF: 7.168); Composites Part B: Engineering (2017), 112, pp. 344–352. (IF: 4.727).



Cellulose-based magnetoelectric composites



Topic: Magnetic nanoparticles for Biomedical applications.

(Prof. Maite Insausti)

Description: The applications Magnetic of Nanoparticles (MNP) in the area of biomedicine are mainly related to diagnosis as MRI contrast agents and therapy as drug delivery systems or materials for magnetic hyperthermia. Such applications require the production of monodisperse nanoparticles with wellcontrolled size and composition, biocompatibility and adequate functionalization in order to obtain the desired properties. In this sense, the most promising materials are Iron oxides which morphology and magnetic behavior can be controlled by the optimization of the synthesis parameters. So, we have prepared magnetic nanoparticles with sizes in the 5 – 25 nm range which have been functionalized with different ligands (PMAO, PEG, DMSO, RGD, ...) showing biocompatibility and the absence of cytotoxicity. An exhaustive magnetic study has been performed by different techniques, presenting some of the superparamagnetic materials SAR values around 800 W/g.

Through collaboration with the University of South Florida, new multifunctional Fe/ γ -Fe2O3 core/shell and hollow nanoparticles have been synthetized and studied. Also, tuning the shape, size and aspect ratio of Fe3O4 nanoparticles an improvement of their heating efficiency for magnetic hyperthermia has been obtained.

Moreover, novel functional nanostructures have been developed for applications, including zinc-decorated magnetic silica spheres for protein purification and bio-sensor development.

Representative publication:

Colloids and Surfaces B: Biointerfaces, (2017) 157, pp. 48-55. (IF: 4.152)



2-c Topic: Magnetic nanoparticles biosynthesized by magnetotactic bacteria

(Prof. M^a Luisa Fdez-Gubieda)

Description: Magnetotactic bacteria are microorganisms able to mineralize under precise biological control high quality magnetic nanocrystals in terms of chemical purity, morphology, and size. Most of the species of magnetotactic bacteria synthesize magnetite, Fe3O4, and some of them greigite, Fe3S4. A lipid bilayer membrane, around 3 - 4 nm thick, with embedded proteins, surrounds the magnetic nanoparticle. The nanoparticle and its enveloping membrane comprise a magnetosome. Magnetosomes present characteristics high porosity. Magnetosomes present characteristics of interest for biomedical applications that define a new type of theranostic agent.

Main scientific results:

- » We have studied the evolution of the magnetic properties of magnetotactic bacteria during the biomineralization process, specially focus on the Verwey transition.
- » We have studied the magnetic configuration of the magnetosome chain
- » We have doped magnetosomes with other transition elements like Co, Mn, Zn among others

Representative publication:

Biochimica et Biophysica Acta, (2017) 1861, 6, 1507-1514 (IF: 5,373)

Topic: Nanostructured discs for biomedical applications

(Prof Alfredo García-Arribas)

DESCRIPTION: Sub-100 nm discs with a magnetic vortex state present extraordinary opportunities for new information storage systems, high performance spintorque nano-oscillators and, most of all, as magnetomechanical actuators for cancer cell-destruction. We aimed to develop a low-cost and high-yield fabrication technique to prepare sub-100 nm Permalloy discs in vortex state, uncover the detailed magnetic behavior of such nanostructures and analyzed the magnetomechanical actuation capabilities of the nanostructures in solution, detached form the substrate, for upcoming application in the assessment of cancer cell destruction.

Main scientific results:

- » The development of the Hole Mask Colloidal Lithography (HCL) technique.
- » Determination of the vortex magnetic phase diagram of the nanodiscs.
- » The discovery of the extra-large vortex state in small size nanodiscs.

Representative publications:

Nanoscale, 9 11269 (2017).



Topic: Nanostructured thin films and multilayers

(Ikerbasque Prof. Rafael Morales)

DESCRIPTION: The exchange bias phenomenon, currently used in electronic devices, is intimately related to the exchange interaction between ferromagnetic (FM) and antiferromagnetic (AFM) materials. However, it has also been observed in AFM/ NM/FM trilayers, in which both magnetic materials are separated by a non-magnetic metal (NM). This multilayer configuration provides a new approach to design novel interacting heterostructures. We have investigated the magnetic coupling in heterostructures of FeF2/Au/Ni. The exchange bias dependence with the cooling field and the Au-thickness was successfully modeled, proving a new dipolar-based bias phenomenon.

Main scientific results:

- Positive and negative exchange bias was obtained in AFM/NM/FM systems.

- Transitions from negative to positive exchange bias were observed in the Au-thickness dependence.

- A new dipolar model accounts for the bias phenomenon with NM spacers.

Representative publications:

Nanoscale, 9 17074 (2017)

Topic: Nanoporous materials

(Prof. Maribel Arriortua)

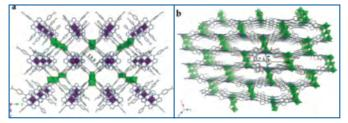
Description: MOF materials (Metal-Organic Frameworks) are a family of crystalline nanoporous materials built up from metal nodes or clusters and organic linkers. MOFs present incomparable properties due to their crystalline nature, high thermal stability, tunable chemical functionality, and ultrahigh porosity. In addition, their inorganic-organic hybrid nature gives them physical and chemical properties of both components (optical, photonic, magnetic properties, among others). Moreover, due to their host-guest properties, MOFs have been widely studied for their application for gas and volatile organic compound (VOC) capture, storage, and separation, selective sensing, and heterogeneous catalysis, among others.

Main scientific results:

Contributions have been achieved in several areas, including magnetism, catalysis and adsorption. Many adsorbent materials were developed for the effective capture of water, pollutants, such as dyes, or for iodide removal. The development of new heterogeneous catalysts has been accomplished, improving the efficiency for many organic reactions. Additionally, the study of the magnetic properties of MOFs and composite materials led to interesting results in this field.

Representative publication:

CrystEngComm, 2017, 20, 301-311



Crystal structure of [Ni5IJH2TCPP)2OIJH2O)4]·nS MOF.



Advanced Materials for batteries and fuel cells

(Prof Luis Lezama)

DESCRIPTION: The preparation of new materials for energy generation and storage constitutes a research topic of the greatest significance due to its great economic potential and social impact. There will not be an extended use in society of either renewable energy sources or the electric vehicle unless cheap and efficient energy storage and conversion devices are readily available. With this aim, this research line has been focused on finding and design new materials capable of improving the performance of electrochemical devices as fuel cells (SOFC, IT-SOFC) and chemical batteries (Li-ion, Na-ion, M-air). In particular, we seek to develop advance materials by means of a nano- approach, given that the use of nanostructured components is known to significantly increase the rate of electrochemical reactions.

Main scientific results:

- » New cathodes for Li- and Na-ion batteries based on hybrid organic-inorganic compounds and nanostructured composites have been prepared by using low cost and eco-efficient synthesis processes.
- » New materials have been developed for both cathodes and interconnectors to be used on Solid Oxide Fuel Cells (SOFCs).
- » The processes governing the discharge and charge of the sodium-oxygen batteries have been revealed.

Representative publication:

Nano Energy 37, 224-231 (2017).



Materials for permanent magnets

(Prof. Jose Manuel Barandiaran)

High performance permanent magnets (PM) are key components in energy production and conversion, with growing demand from wind generators and efficient motors for electric vehicles... All PM with high energy product value, (HB)max, are based in Rare Earth (RE) metals, like (Nd-Dy)2Fe14B (2:14 compounds). However, REs are becoming increasingly important in different strategic areas for the future transition to a green, low carbon footprint society envisioned within the European policy. RE elements are classified in the landmark report Critical Raw Materials for the European Union, as the most critical raw materials group, with the highest supply risk. This fact has provoked a unified (Japan, USA, & EU) objective: Reduction of the RE content in PM.

Main scientific results:

- » The development of grain boundary infiltration techniques of the eutectic PrCuCo alloy in 2:14 Nd defective alloys that leads to a x5 increase in coercivity.
- » New pure intermetallic RE free magnetic phases, as (Fe-Mn)3(Sn-Sb) and MnAl-C, have been theoretically predicted, synthetized and characterized.
- » The role of Ce in increasing the magnetic anisotropy of (Ce-Zr)(Fe)10Si2 has been determined by Mössbauer and neutron diffraction studies, as a starting point for developing 1:12 compounds.

Representative publication:

Effect of Nb and Cu on the crystallization behavior of under-stoichiometric Nd–Fe–B alloys, J. Phys. D: Appl. Phys. 50 (2017) 015305.

Functional membranes

(Ikerbasque Prof. Senentxu Lanceros)

In this area, novel membranes have been developed for water purification (both for filtration or photocatalytic processes); printable devices, such as TFT, passive electronic components and circuits; novel materials have been developed for printable batteries (in particular for both cathodes and separators) and, in a biomedical field, a new magnetically triggered drug release system has been proposed as well as novel structures for the development of electroactive tissue engineering microenvironments.

Representative publication:

Journal of Hazardous Materials (2017), 336, pp. 188-194. (IF: 6.065)



Materials for Magnetoimpedance sensors

The magneto-impedance (MI) effect in thin-films and amorphous ribbons has been investigated for diverse sensing applications. On the one hand, the optimum structure an material characteristics have been determined to maximize the performance, developing multilayered microsensors with an extraordinary sensitivity of 27 k \Box /T). On the other hand, this outstanding performance is exploited in the detection of magnetic nanoparticles for biomedical applications and the development of new mechanical-deformation sensors.

Main scientific results

- » Optimization of the structure to maximize the MI with sensitivities of 27 k⊡/T
- » Successful development of stress-sensitive (MI) materials deposited on flexible substrates.

Representative publication:

IEEE Trans on Magn 53 (2017) 20000605.

Magnetoelectric Materials

(Prof. Jon Gutiérrez)

The combination of magnetostrictive with piezoelectric materials gives rise to magnetoelectric composites. When using magnetostrictive metallic glasses in the form of ribbons combined with piezoelectric PVDF film, magnetoelectric laminated composites can be easily fabricated. They lead to practical applications as energy harvesters or magnetic field sensors.

The same magnetostrictive metallic glasses can be used as magnetoelastic resonant platforms that show an extreme sensitivity to system mass changes

Main scientific results

- » The influence of the length of the magnetoelectric laminates (through demagnetizing factor of the magnetostrictive constituent) when working in such applications has been demonstrated.
- We have proposed a new definition for an intrinsic magnetoelectric effect value that accounts for the maximum magnetoelectric value that can be achieved for such a laminate in the best working conditions (no demagnetizing effects at all).
- » The current linear theory that correlated relative mass change vs relative resonance frequency change needs of a strong revision;
- » Polystyrene is a good candidate to functionalize metallic glasses ribbons surfaces,

Representative publication(s):

"Metallic glass/PVDF magnetoelectric laminates for resonant sensors and actuators: a review", J. Gutiérrez, A. lasheras, P. martins, N. Pereira, J.M. Barandiarán and S. Lanceros-Mendez Sensors, Volumen: 17 Pag: 1251 (18 pp), 2017 DOI: 10.3390/s17061251



Other lines

Beside, Radiofrequency activity on (RF) instrumentation for hyperthermia has started recently (PhD thesis of Eneko Garaio and Irati Rodrigo). Other efforts in developing RF instrumentation, as a wide band Ferromagnetic Resonance (FMR) apparatus for magnetic thin films study and development, have been undertaken with the collaboration of the RF researchers in the Department of Electricity and Electronics, at the Faculty of Science and Technology. Finally a joint project between people from hyperthermia and RF has succeed in obtaining a Marie Curie Individual fellowship (Javier Alonso) for developing a MRI compact system. This project has recently started this year 2017 and extends at least over two years.

Representative activity in this field during 2017 has been:

Topic: Magnetic nanoparticles and instrumentation for Hyperthermia

The therapy against cancer by hyperthermia mediated by magnetic nanoparticles is a growing interest topic. Colorectal cancer, is one of the most frequent neoplastic processes in the western world, and it is complicated by metastases in the liver. Functionalized MNP-mediated magnetic hyperthermia is one of the few methods that has the theoretical possibility of producing a much localized damage in the tumor, without damaging the adjacent healthy tissues, and with the added value that its economic cost will be much lower than the current ones. Hyperthermia cancer therapy would have a great economic impact for the Basque Health System.

Main scientific results:

- "State of the art" RF electromagnetic applicators, based on the calorimetric method and in magnetometry respectively, have been built to determine the SAR of magnetic nanoparticles.

- A magnetic hyperthermia equipment for laboratory animals has been built, and many experiments have been performed in WAG rats with colorectal tumors.

Representative publication(s):

"Tuning sizes, morphologies, and magnetic properties of mono- vs. multi-core iron oxide nanoparticles through the controlled addition of water in the polyol synthesis" Gauvin Hemery, Anthony C. Keyes Jr., Eneko Garaio, Irati Rodrigo, Jose Angel García, Fernando Plazaola, Elisabeth Garanger, Olivier Sandre. Inorganic Chemistry, 56 (14), 8232-8243, 2017

2D printing of functional materials and flexible electronics has started with the incorporation of Ikerbasque professor Senen Lanceros and deserves a clear space in materials development and also in device oriented activity.

Agreements with Spanish and Foreign Research Institutions

National Technical University of Athens, Greece (Erasmus agreement for graduate students and faculty in the field of materials and devices).

University of Pittsburgh, Dept. Materials Science and Engineering, Pittsburgh, PA, USA

(collaboration in additive manufacturing of magnetocaloric materials).

Tokyo Institute of Technology, Tokyo, Japan (collaboration in composites of magnetic shape memory alloys/ polymers).

New Projects started during 2017

MOLEMAT:

Molecularly Engineered Materials and Processes for Perovskite Solar Cell Technology

Call: ERC – Consolidator 2016

IP: Shahzada Ahmad.

SASPAT:

Call: H2020-MSCA-IF-2016 Type of action: Marie Curie Individual Fellowship Beneficiary: José María Porro

LIMOFilM:

Encapsulación de líquidos iónicos en redes metalorgánicas porosas: Filtros avanzados para la eliminación de metales pesados de fuentes de agua contaminadas.

Call: Gobierno Vasco (Education) Type of action: PIBA-2017.

IP: Roberto Fernández de Luis.

FLUMAN:

Fluidos magnéticos estables en base a nanopartículas magnéticas de alta imanación.

Call: Gobierno Vasco (Education) Type of action: PIBA-2017.

Partners: BCM, Universidad de Mondragón (MU)

MELTER:

Aparato de enfriamiento ultrarrápido por "melt spinning"

Call: Gobierno Vasco (Education) Type of action: EQUIPAMIENTO CIENTIFICO 2017

IP: Jose Manuel Barandiaran

μ4f:

Microtecnologías como motor de desarrollo de microsistemas avanzados integrados en la fábrica inteligente. Monitorización estructural y detección de sustancias bio-químicas en medios productivos

Call: Gobierno Vasco (Industria) Type of action:ELKARTEK, Coordinator: TEKNIKER – IK4

Partners: Universidad del País Vasco (UPV/EHU), BCMaterials, IKERLAN-IK4. TECNALIA, Mondragon Goi Eskola Politeknikoa, CEIT-IK4, DIPC, AZTI Fundazioa, GAIKER, IKOR technology center SL, Universidad de Navarra.

CICE2017:

Desarrollo de actividades de investigación fundamental estratégica en almacenamiento de energía electroquímica y térmica.

Call: Gobierno Vasco (Industria) Type of action:ELKARTEK, Coordinator: CIC ENERGIGUNE

Partners: Universidad del País Vasco (UPV/ EHU), BCMaterials, CIDETEC. TECNALIA, Mondragon Goi Eskola Politeknikoa, TEKNIKER-IK4, IKERLAN-IK4,

DISSEMINATION OF RESULTS

DISSEMINATION OF RESULTS

Organization of Conferences



X REUNIÓN CIENTÍFICA DE BIOINORGÁNICA: BIOBILBAO 2017, BILBAO, 9-12 JULY 2017

Participation: Organizing Committee.

Presidente: Gotzone Barandika

Secretario: Oscar Castillo

Tesorera: Begoña Bazán

Asesora científica: Maribel Arriortua, Eder Amayuelas, Arkaitz Fidalgo, Luis Lezama, Roberto Fernández de Luis



 6^{th} Workshop New materials for a better life: "A new neutron source for a new generation of advanced materials" (27 October)

Organized by BCMaterials and ESSBilbao



Interantional symposium MATERIAL for tissue engineering (9 November)

Organized by Eneko Axpe and BCMaterials

COST-RADIOMAG2017: Annual Action Conference and MC meeting

"Renaissance of thin film photovoltaics: Perovskites a game changing light harvesting material". Organised by by BCMaterials, University of Basque Country (UPV-EHU) and OSI Barrualde-Galdakao de Osakidetza on April 27-

28 in Bilbao.

Invited Talks and Seminars

Invited speakers:

- » VLADIMIR GOLUB, INSTITUTE OF MAGNETISM, NATIONAL ACADEMY OF SCIENCES OF UKRAINE: "Ferromagnetic Resonance: Application to Magnetic Shape Memory Alloys"
- » GLEB KAKAZEI, DEPARTAMENTO DE FISICA E ASTRONOMIA, UNIVERSIDADE DO PORTO (PORTUGAL): "Complete spin wave excitation spectra of vortex state magnetic dots"
- » SHAHZADA AHMAD, IKERBASQUE PROFESSOR & ABENGOA RESEARCHER, SEVILLA: "Renaissance of thin film photovoltaics: Perovskites a game changing light harvesting material"
- » RON GOLDFARB, NATIONAL INSTITUTE OF STANDARDS AND TECHNOLOGY (NIST), COLORADO (USA) & IEEE MAGNETIC LETTERS (CHIEF EDITOR): "Mistakes to avoid in writing for publication"
- » *IMRE GYUK, US DEPARTMENT OF ENERGY:* "Grid scale energy storage poised for success: Finding new value propositions"



Other dissemination activities

- XVII Semana de la Ciencia, la Tecnología y la Innovación, Bilbao 08-12 November 2017. Stand "BCMaterials – New materials for a better life!".
- » 2º Concurso de Cristalización en la Escuela del País Vasco, Leioa, 05-05-2017. Organization and member of the jury
- » Interview to Gotzone Barandika in Euskadi Irratia "Norteko Ferrocarrila" 10 November 2017.

BCMaterials Fortnightly Seminars

	Data	Speaker	Title
1	18/01/2017	Oihane Arriotua	MAGNETIC NANOPARTICLE APPROACHES FOR MAGNETIC HYPERTHERMIA
2	01/02/2017	Jagoba Martín	Superficial Characterization of Pollyoxometalate/Polymer Hybrid Composites using Low Energy Ion Scattering (LEIS) and Time-of-Flight Secondary Ion Mass Spectrometry (ToF-SIMS) advanced surface analysis techniques
3		Alberto Maceiras	Polymer hybrid electrolytes based on Poly (ethylene) Oxide (PEO)
4	15/02/2017	Irati Rodrigo	The design of a new AC magnetometer
5		Vasileios Alexandrakis	"Hard/Soft" magnetic composites for magnetic recording applications
6	01/03/2017	Konstantin Guslienko	Magnetic Soliton Dynamics in Patterned Nanostructures: from Vortices to Skyrmions
7	08/03/2017	Anabel Pérez	Influence of selective AG addition on the transformation temperatures, magnetic properties and lattice parameters of a multicomponent Ni43Co7Mn20Fe2Ga21Cu7 alloy
8		Xabier Lasheras	Developing ferrite based nanocompounds for multiple biomedical applications: The road from the base material to its application
9	15/03/2017	Ikerne Etxebarria	Printing smart materials and devices
10		Lourdes Marcano	Following the incorporation of cobalt into the magnetosome structure
11	29/03/2017	CATARINA LOPES	FABRICATION OF PURE B-PVDF FILM IN A 3D SHAPE
12		Eduardo Fernández	BLOCK COPOLYMERS HIERARCHICAL TEMPLATING OF BIFEO3/CoFe2O4 MULTIFERROIC NANOCOMPOSITE
13	05/04/2017	Irati Rodrigo	The design of a new AC magnetometer
14		Imanol Landa	Electrochemical processes and discharge product characterization in non-aqueous Na-O2 batteries
15	12/04/2017	Roberto Fernández	Encapsulation of Ionic Liquids within Metal Organic Frameworks: towards new protonic conductors
16		Rajasekhar Madugundo	"TBA"
17	20/04/2017	Ana María Schönhöbel	Study of Sm1-xCexFe9Co2Ti by magnetization and Mössbauer measurements
18		Maite Goiriena	Magnetization reversal in circular vortex dots of small radius
19	03/05/2017	Jon Ostolaza	Synthesis of metal organic frameworks (MOFs) for the removal of heavy metals such as Arsenic and Chromium from water and as an active high temperature proton conductors in PEM Fuel Cells.
20		Ander Pilar	TiO2 immobilized in $P(VDF-TrFE)$ electrospun membranes for water purification
21		Antton Ibarbia	Development of nanoparticle-functionalized inks for the printing of pressure and strain microsensors
22	18/05/2017	JAVIER ALONSO	Superparamagnetic iron oxide nanodiscs for hyperthermia therapy: Does size matter?
23		Ariane Sagasti	Corrosion resistant metallic glasses for biosensing applications
24	31/05/2017	Andrés Martín	Nitrogenation of (ZrNd)Fe10Si2 alloys with ThMn12 structure
25		Cristina Echevarría	Synthesis of Fe-Sn metastable phases by non-standard techniques, for permanent magnets applications

BCMaterials Fortnightly Seminars

	Data	Speaker	Title
26	14/06/2017	Iván Rodríguez	Shape Memory and Superelastic Effect at the Nanoscale
27		Arkaitz Fidalgo	ZN-MOF74 / IONIC LIQUID COMPOSITE: TOWARDS AN ENHANCE CO2 STORAGE CAPACITY
28	28/06/2017	Daniel Salazar	Tuning hysteresis in metamagnetic shape memory alloys for refrigeration applications
29	12/07/2017	Laura Gracia	Preparation of $Au/TiO2$ nanostructures for incorporation in photoanodes of high efficiency solar cells
30		David Gandía	Respuesta magnética de bacterias magnetotácticas alineadas
31		Paula González	Development of proton exchange membranes based in polymer@jonic liquid composites
32	26/07/2017	Leticia Fernández	Synthesis and characterization of an ionic polyoxovanadate-based hybrid compound
33		Pablo Bendialauneta	ΔΕ EFFECT, MAGNETOSTRICTION AND HYSTERESIS STUDY OF VITROVAC 4040 AND X6 FERROMAGNETIC MATERIALS
34		Asier Galícia	Fabricación de una plataforma para el control remoto de bacterias magneto tácticas
35		Asier Rodriguez	Synthesis and characterization of a new functionalised Metal-Organic Framework (MOF) with potential biological applications
36	27/07/2017	Ainara Valverde	Towards the development of UV curable magnetostrictive and piezoelectric inks for sensor applications
37		Sheila Maiz	Development of electrospun nanofibers for tissue engineering applications
38	20/09/2017	Mónica Gómez	Characterization and stabilization of the ThMn12 phase for NdFe11T1 compounds
39		Naroa Iglesias	Generation and characterization of Fe3M materials (M =Sn, Ge, Ga) for use as permanent magnets
40	04/10/2017	Alberto Maceiras	$M_{AGNETIC}$ cellulose nanocrystal nanocomposites for the development of green functional materials
41		Anabel Pérez	Correlation between structure and mechanical properties in multicomponent single crystals based Ni-Mn-Ga alloys
42	18/10/2017	Eduardo Fernández	GMI sensors in flexible substrates TBA
43		Roberto Fernández	Composite silver vanadium oxide hydrogels and nano-films for environmental remediation and antimicrobial coatings
44	02/11/2017	Irati Rodrigo	Design and assembly of an electromagnetic applicator for magnetic hyperthermia experiments
45		Arkaitz Fidalgo	Metalloporphyrin based Solid Coordination Frameworks: mimicking the natural properties
46	15/11/2107	Paula Sánchez	Carbon-based anode materials for sodium ion batteries
47		Clara García	INNOVATIVE MATERIALS; FROM HYDROGELS TO PIEZORESISTIVE SENSORS AND ACTUATORS
48	29/11/2017	JAVIER ALONSO	Exosome Enrichment in Blood Biopsies via Nanowire Tags
49		Ana María Schönhöbel	Magnetic properties of New Series Sm1-xNdxFe11V (x=0, 0.2, 0.4) with ThMn12 type structure.
50	13/12/2017	Ariane Sagasti	Metglas/ZnO/Hemoglobin electrode to detect the oxidation of the haemoglobin simultaneously by CV and MR
51		Andrés Martín	Role of Ce substitution in the magneto-crystalline anisotropy of tetragonal ZrFe10Si2



















2017 IN PICTURES











HIGH LEVEL EDUCATION

HIGH LEVEL EDUCATION

Master

Master theses:

- » "Development of proton exchange membranes based in polymer@ionic liquid composites", by Paula González Saiz; Máster de Nuevos Materiales (UPV/EHU). Supervisors: Ana Catarina Lopes / María Isabel Arriortua
- » "NANODISCS BY COLLOIDAL LITHOGRAPHY FOR BIOMEDICAL APPLICATIONS", by Claudia Ezquerro Toral. Máster de Nuevos Materiales (UPV/EHU). Supervisor: Alfredo García Arribas
- » "MAGNETIC CHARACTERIZATION OF CEXSM1xFe9Co2Ti Alloys for PERMANENT MAGNETS" Ana M^a Schnobel, Máster de Nuevos Materiales (UPV/ EHU). Supervisor: José Manuel Barandiaran
- » "Self-Assemble AND MAGNETIC RESPONSE OF ALIGNED MAGNETOTACTIC BACTERIA", by David Gandia. Máster de Nuevos Materiales (UPV/ EHU). Supervisor: María Luisa Fernández-Gubieda
- » "PREPARATION OF AU/TIO2 NANOSTRUCTURES FOR INCORPORATION IN PHOTOANODES OF HIGH EFFICIENCY SOLAR CELLS". Máster de Nuevos Materiales (UPV/ EHU). Supervisor: Maite Intsausti

Doctorate

PhD theses:

- "Development and Applications of Semicrystalline Polymers: From Shape Memory to Self-Healing Materials" by Nuria García , UPV/EHU. Supervisors: Luis León Isidro, José Manuel Laza Torroba.
- » "Developing ferrite based nanocompounds for

biomedical applications" by Xabier Lasheras, UPV/ EHU. Supervisor: Maite Insausti.


- » "Hybrid polyoxometalates: synthesis, crystal structures, thermostructural behavior and anchoring to tailored polymeric surfaces" by Jagoba Martín, UPV/EHU. Supervisors: Juan Manuel Gutiérrez-Zorrilla, José Luis Vilas.
- » "Magnetic vortex nanodiscs for cancer cell destruction" by Maite Goiriena, UPV/EHU. Supervisor: Alfredo García Arribas.
- » "Propiedades mecánicas y calóricas de cintas elaboradas por solidificación rápida de aleaciones ferromagnéticas con memoria de forma base Niquel" by Christian Omar Aguilar, Co-tuition among UPV/EHU and Instituto Potosino de Investigación Científica y Tecnológica, San Luis Potosí, México. Supervisors: Volodymyr Chernenko, Horacio Flores-Zúñiga.
- » "Magnetic Scaffolds for biomedical applications", by M^a Blanca Valle, UPV/EHU. Supervisors: Esperanza Díaz, José Manuel Barandiaran.



Summer Schools

The 2017 IEEE Magnetics Society Summer School was organized BCMaterials a with the collaboration of the "Department of Science and Engineering of Materials" (CITIMAC), University of Cantabria, and the International University Menéndez Pelayo, UIMP. The support of the Spanish Club of Magnetism (sister Society to IEEE Magnetics Society) and the Chapters of the Magnetic Society of the IEEE in Spain, Italy and Romania was also decisive.

The School took place in the Palace of "La Magdalena" Santander, from 19 to 23 June, and was attended by





During a lecture

2017 IEEE SS Lecturers. From top to bottom, left to right: Oliver Gutfleisch, Puerto Morales, Robert Stamps, J Thomas Schrefl, Xiaofeng Jin, Bernard Dieny, Eiji Saitoh, Hendrik Ohldag, Jeff McCord, Michael Farle, Mike Coey

90 PhD students from 22 countries. Eleven scientist of first International rank (see bellow) did the lectures. The chairs of the local Organizing Committee were José Manuel Barandiaran (Scientific Director of BCMaterials) and José Carlos Gómez Sal (University of Cantabria). Manuel Vázquez, President of the IEEE Magnetics Society and Atsufumi Hirohata, Chair of the Education Committee were present during the School.

A new and special initiative of the Education Committee of the IEEE Magnetics Society was introduced in this school to support students-led projects for the first time. Students who shared common interests on their PhD studies formed groups of about 5 people to discuss a project in the designated group project time during the School and over e-mails/Skype before that. The winners will be invited to submit and present a poster at the Intermag 2018 in Singapore. 16 groups (including a total of 82 students) were formed and they presented their research and financial plans in 5 min talks on Thursday, 22 June. Each student had one vote at the end of the presentation. By adding votes by the Summer School lectures and organizing committee members, the



2017 MSSS Chair, Manu Barandiarán, EdCom Chair, Atsufumi Hirohata, and MagSoc President, Manuel Vazquez at the venue.



Homage to Blas Cabrera: Presentation of the exhibit

following project, which includes a PhD student from BCMaterials (Ana Maria Schönhöbel),was funded:

"Novel design for a magnetic encoder system"

- » Christian Huber, University of Vienna, Austria
- » Yaoying Zhong, Nanyang Technological University, Singapore
- » Ana Maria Schönhöbel, BCMaterials, University of the Basque Country, Spain
- » Daniel Simon, Robert Bosch GmbH, Germany
- » Chia Chang, National Tsing Hua University, Taiwan

As a part of the School activities, the homage to Blas Cabrera Felipe also took place. He was a distinguished Spanish scientist in magnetism and Chancellor of the Summer International University of Santander, the precursor of the present International University Menéndez Pelayo, in the 30's of the last century. He was the only Spanish participant in the Solvay conferences on the new quantum science: 1930 (Magnetism) and 1933 (Nuclear structure) as invited by Marie Curie and Albert Einstein.

Winter course:

MAGNETISM IN BIOMEDICINE, AN INTRODUCTION

- A COURSE FOR MASTER AND PHD STUDENTS -

February 2 and 3, 2017

The 2017 Magnetism in Biomedicine winter course was organized by BCMaterials with the collaboration of the Instituto de Ciencia de Materiales, CSIC, Zaragoza and the University of Zaragoz.

The Course took place in the Paraninfo of the Faculty of Science and Technology FCT/ZTF, Leioa on 2nd and 3rd of February, and was attended by 40.

Five scientist of first International rank (see bellow) did the lectures. The chairs of the local Organizing Committee were Dr. Maria Luisa Fernandez-Gubieda and Dr. Maite Intsausti.

- » Dr. Laura Asin, Instituto de Ciencia de Materiales, CSIC, Zaragoza
- » Dr. Valeria Grazu, Universidad de Zaragoza, Zaragoza
- » Dr. Ana Garcia Prieto, Departamento Física Aplicada I, UPV/EHU
- » Dr. Maite Insausti, Departamento de Quíamica Inorgánica, UPV/EHI
- » Dr. Mª Luisa Fernandez-Gubieda, Departmento de Electricidad y Electrónica, UPV/EHU

Summer Internships

- » Ainara Valverde "Development of conductive and piezoresistive inks for sensor applications"
- » Asier Galicia "Development of Homemade magnetotaxis platform
- » Leticia Fernandez "Thermally Triggered crystalto –crystal transformations in ployoxometalate based compounds
- » Pablo Bedialauneta " ∆E Effect and Applications in devices"
- *» Sheila Maiz "Development of electrospun nanofilbers for tissue engineering applictaions"*
- » Asier Rodriguez "Metal Organic Frameworks (MOFs) Nona-carriers dor controlled antimicrobial agents release
- » Naroa Iglesias "Production of new Fe-Rich based permanent magnets by non-equilibrium methods
- » Mónica Iglesias "Development of infiltrated permanent magnets from a nano-approach"

OTHER ACTIVITIES

OTHER ACTIVITIES

Large Facilities experiments

- » "Spin correlation in clusters of magnetic nanoparticles" (5-53-267); P. Bender, L. Fernández-Barquín, M.L. Fernández-Gubieda, D. Gonzalez Alonso, L. Marcano, W. Szczerba. ILL (Grenoble); D33 (SANS), 29 January-02 February 2017
- » "Magnetic anisotropy of magnetite nanoparticles biosynthesized by magnetotactic bacteria" (17104775-ST); A. García Prieto, M.L. Fernández-Gubieda, L. Marcano, A. Muela, S. Valencia. BESSY (Berlin); UE49_PGM SPEEM, 27 February-05 Mars 2017
- » "XANES spectroscopy on biologically synthesized magnetite nanoparticles doped with metallic elements (Ni, Zn, Cu)"; A. García Prieto, D. Muñoz Rodríguez, A. Muela, J. Alonso, M.L. Fernández-Gubieda, L. Marcano. ESRF (Grenoble); SpLine-BM25A, 27 April-02 May 2017
- » "Magnetic field suppression of the Martensitic transition in a Ni—Mn—In alloy: H-T phase diagram"; A. Pérez-Checa; P. Lázpita, V. Chernenko, J.M. Barandiaran. HFML (Nijmegen) 8-12 June 2017
- » "Single crystal X-ray diffraction studies on porphyrin based MOF and vanadate based MOF microcrystals: Structural Resolution and Thermal Behaviour". Data reduction and treatment; A. Fidalgo-Marijuan, E. Serrano Larrea, R. Fernández, M. I. Arriortua, B. Bazan, L. Bravo, F. Llano, J. L. Pizarro, K. Urtiaga, G. Barandika. ESRF (Grenoble) BM25B 26-31 June 2017
- » "Magnetic properties of transition metal doped magnetosomes biosynthesized by magnetotactic bacteria"; A.García Prieto, M.L. Fernández-Gubieda, L. Marcano, A. Muela, S. Valencia, D.Muñoz, D. Gandía. Bessy II (Berlin-Germany), P:PM3, 16-22 October 2017

» "New layered vanadium oxides with different intercalated species as electrode"; J. Orive, R. Fernández, E. Serrano, M. Arriortua; ESRF (Grenoble) SpLine-BM25A. October 2017

Other: Visits of BCMaterials researcher to other institutions

- » V.A. Chernenko: Research visit in Tokyo Institute of Technology, Tokyo, Japan, July 20 - September 17.
- » Anabel Perez-Checa: research visit to Lappeenranta University of Technology, Material Physics Laboratory, Savonlinna, Finland. 1 month, July
- » P. Lazpita and A. Perez-Checa. High Field Magnet Laboratory HFML-EMFL, NIJMEGEN, Netherlands. June, 1 week
- » G.V. Kurlyandskaya, Physics Department, University of Maryland, USA. January, 2 weeks
- » G.V. Kurlyandskaya, Biomedical Physics and Engineering Department Ural State Medical University, Ekaterinburg, Russian Federation September-October, 5 weeks
- » J. Alonso, University of Minnesota Dept. of Electrical and Computer Engineering July-September, 6weeks.
- » A. Martin, research visit to National Center for Scientific Research, "DEMOCRITOS, Athens, 3 months
- » C. Echevarria, research visit to University of Delaware, USA, 1 month
- » A.M. Schönhöbel, research visit to University of Delaware, USA, 2 months

MAIN RESEARCH PRODUCTION

MAIN RESEARCH PRODUCTION

Selected Conference Contributions

Workshop H2BioCatO2 2017, Castellón, Spain, 22-24 November 2017

Participation: María Isabel Arriortúa Chairing session 3.

INTERNATIONAL WORKSHOP ON "HYSTERESIS IN MAGNETOCALORIC, ELECTROCALORIC AND ELASTOCALORIC REFRIGERATION". DRESDEN TECHNICAL UNIVERSITY, FEBRUARY 7-9, 2017, DRESDEN, GERMANY.

Participation: VA Chernenko

Invited talk: "Anhysteretic change of physical properties above critical point at stress-temperature phase diagram of martensitic transformation in shape memory alloys".

"XXVI International Materials Research Congress", Cancún (México) August 2017

Participation: J. Gutiérrez, A. Lasheras, P. Martins, J.M. Barandiarán and S. Lanceros-Méndez: "Magnetoelastic metallic glass/PVDF laminated composites: from fabrication to applications" (Invited).

Reunión anual del Club Español de Magnetismo. 15 de septiembre de 2017. Sevilla (España).

Participation: A García-Arribas, Invited talk: "Magnetic vortex nanodiscs for cancer cell destruction".

Jornada: New materials for sensors and actuators. InaMat (Institute for Advanced Materials) 28 Septiembre 2017. Pamplona (España).

Participation: A García-Arribas, Invited talk: "Soft magnetic materials: from microsensors to cancer therapy"

"Energy Materials Nanotechnology, Soft Materials 2017", Vienna (Austria) June 2017

Participation: D. Salazar: "Tuning hysteresis in metamagnetic shape memory alloys for refrigeration applications" (Invited)

Smart and functional polymer-nanoparticle based materials for environmental, biomedical and energy applications.

Participation: Francesko A, Cardoso VF, Lanceros-Méndez S. Talk given at the Instituto de Microelectrónica de Barcelona, IMB-CNM (CSIC), 15th – 16th February, 2017

ELECTROACTIVE MICROENVIRONMENTS FOR TISSUE ENGINEERING APPLICATIONS. INTERNATIONAL SYMPOSIUM ON MATERIALS FOR TISSUE ENGINEERING; NOVEMBER 9TH 2017 BILBAO, SPAIN.

Participation: C. Ribeiro, S. Ribeiro, D.M. Correia, I. Etxebarria, N. Castro, V. Correia and S. Lanceros-Méndez.

"INK JET PRINTING: BASICS, TECHNIQUE, INKS AND ELECTRONIC DEVICES" ELOI RAMON (ICAS CNM, BARCELONA, SPAIN) & SENENTXU LANCEROS-MENDEZ (BCMATERIALS, SPAIN AND UNIV. MINHO, BRAGA, PORTUGAL).

Invited course at the MNE-2017 43er International Meeting on Micro and Nanoengineering meeting, September 2017, Braga, Portugal

"Printing smart and functional polymers for sensor and actuator applications", Techconnect, May 13/5-17/5/2017, Washington, USA. S. Lancero-Mendez

Citations BCMaterials

Selected Conference Contributions

"Advanced technologies based on smartpolymer nanocomposites"

Participation: P. Martins, S. Lanceros-Mendez, 27/3-29/3/, European Hengstberger Symposium New Horizons in Smart Materials, Heidelberg, Germany.

"The key role of smart and functional materials in the development of modern technology"

Participation: S. Lanceros-Mendez; The Vanguard Lecture, 20th February 2017; IIT Jodhpur, India

"Advanced polymer based materials: from fundamentals to applications.... and back to fundamentals"

Participation: S. Lanceros-Mendez, Invited seminar, University of Jadavpur, 02/2017

"Multifunctional polymer composites: Expanding their applicability by tuning shape and response"

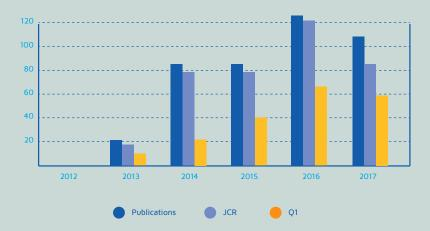
Participation: D. M. Correia, C. Ribeiro, V. F. Cardoso, P. Martins, S. Lanceros-Méndez, 6th International Conference on Functional Electroceramics and Polymers, 20th-22th February, 2017, IIT Kharagpur, India

"Optimization and integration of multifuctional polymer based materials: challenges and trends"

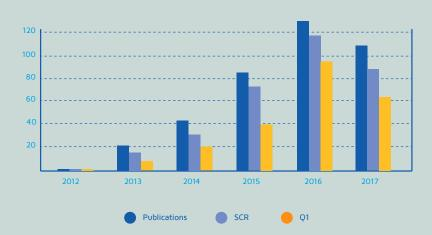
Participation: S. Lanceros-Mendez, XIII Meeting of the Institute of Materials of Alicante (IUMA) 19-20/1/2017, Alicante, Spain



Publications BCMaterials WOS



Publications BCMaterials SCOPUS



Journal articles

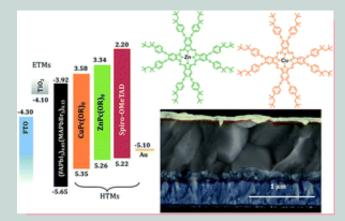
- Highly thermally stable heterogeneous catalysts: study of 0D and 3D porphyrinic MOFs. Eder Amayuelas; Arkaitz Fidalgo-Marijuan; Begoña Bazán; Miren-Karmele Urtiaga; Gotzone Barandika; María Isabel Arriortua. CrystEngComm, Volume 20, 301-311.
- In vivo demonstration of the suitability of piezoelectric stimuli for bone reparation. Clarisse Ribeiro; Daniela María Correia; I. Rodrigues; L. Guardão; S. Guimarães; R. Soares; S. Lanceros-Méndez. Materials Letters, Volume 209, 118-121.
- 3. Scalable synthetic method for SOFC compounds. Aritza Wain-Martin; Aroa Morán-Ruiz; Karmele Vidal; Aitor Larrañaga; M.A Laguna-Bercero; María Isabel Arriortua. Volume 313, 52-57.
- Transformation behavior and magnetocaloric effect in Mn1-xCrxCoGe (x=0.04 and 0.11) melt-spun ribbons tailored by heat treatment. Gerardo Daniel-Pérez; J. L. Sánchez Llamazares; P. Álvarez-Alonso; C. F. Sánchez-Valdés; R. Varga; Volodymyr A. Chernenko; A. Quintana-Nedelcos. Journal of Magnetism and Magnetic Materials, Volume 444, 263-269.
- Marked Object Recognition Multitouch Screen Printed Touchpad for Interactive Applications. Jivago Serrado Nunes; N. Castro; Sergio Gonçalves; Nélson Pereira; Victor Correia; S. Lanceros-Méndez. Sensors (MDPI), Volume 17, Issue 12, 2786.
- Cu(II) and Zn(II) based Phthalocyanine as Hole selective layers for Perovskite Solar Cells. Laura Caliò; Jorge Follana-Berná; Samrana Kazim; Morten Madsen; Horst-Günter Rubahn; Ángela Sastre-Santos; Shahzada Ahmad. Sustainable Energy & Fuels, Issue 10.
- High-performance graphene-based carbon nanofiller/ polymer composites for piezoresistive sensor applications. Pedro Costa; Joao Nunes-Pereira; Juliana Oliveira; Jaime Silva; J. Agostinho Moreira; S. A. C. Carabineiro; J.G. Buijnsters; S. Lanceros-Méndez. Composites Science and Technology, Volume 153, 241-252.
- On the Relevance of the Polar?-Phase of Poly(vinylidene fluoride) for High Performance Lithium-Ion Battery Separators. Manab Kundu; Carlos M. Costa; Juliana Dias; Alberto Maceiras; José L. Vilas; S. Lanceros-Méndez. Journal of Physical Chemistry C, Volume 121, 26216-26225.

- Na2.5Fe1.75(SO4)3/Ketjen/rGO: An advanced cathode composite for sodium ion batteries. Aintzane Goñi; Amaia Iturrondobeitia; Izaskun Gil de Muro; Luis Lezama; Teófilo Rojo. Journal of Power Sources, Volume 369, 95-102.
- Dipole-induced exchange bias. Felipe Torres; Rafael Morales; Ivan K. Schuller; Miguel Kiwi. Nanoscale, Volume 9, 17074.
- Magnetic phases in thin films of Ni-Fe(Co)-Ga ferromagnetic shape memory alloy. Volodymyr A. Chernenko; Iván Rodríguez Aseguinolaza; Golub, V.; Salyuk, O. Y.; José Manuel Barandiarán. Journal of Physics D: Applied Physics, Volume 50, 45.
- Improving Na-O2 batteries with redox mediators. James T. Frith; Imanol Landa-Medrano; I. Ruiz de Larramendi; Teófilo Rojo; John R.Ower; Nuria García-Araez. Chemical Communicatios, Volume 53, 88, 12008-12011.
- Microscopic reversal magnetization mechanisms in CoCrPt thin films with perpendicular magnetic anisotropy: Fractal structure versus labyrinth stripe domains. David Navas; Nastassia Soriano; F. Berón; C. T. Sousa; K. R. Pirota; J. Torrejon; Carolina Redondo; Rafael Morales; C. A. Ross. Physical Review B, Volume 96, Issue 18.
- 14. Water-Based Suspensions of Iron Oxide Nanoparticles with Electrostatic or Steric Stabilization by Chitosan: Fabrication, Characterization and Biocompatibility. Galina V. Kurlyandskaya; L. S. Litvinova; A. P. Safronov; V. V. Schupletsova; Irina S. Tyukova; Olga G. Khaziakhmatova; Galina B. Slepchenko; K. A. Yurova; Elena G. Cherempey; N. A. Kulesh; R. Andrade; I. Beketov; I. A. Khlusov. Sensors (MDPI), Volume 17, 11.
- 15. Human Mesenchymal Stem Cells Growth and Osteogenic Differentiation on Piezoelectric Poly(vinylidene fluoride) Microsphere Substrates. R. Sobreiro-Almeida; M. N. Tamaño-Machiavello; E. O. Carvalho; L. Cordón; S. Doria; L. Senent; Daniela María Correia; Clarisse Ribeiro; S. Lanceros-Méndez; R. Sabater i Serra; J. L. Gómez Ribelles; A. Sempere. International Journal of Molecular Sciences, Volume 18, Issue 11, 2391.
- 16. Magnetoimpedance in Samples With Patterned Surfaces for the Detection of Magnetic Particles and Ferrofluids.

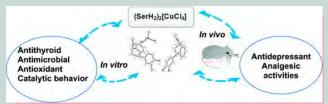
Journal Articles

Alfredo García-Arribas; Maite Goiriena-Goikoetxea; Eduardo Fernández; José Manuel Barandiarán. IEEE Transactions on Magnetics, Volume 53, 11.

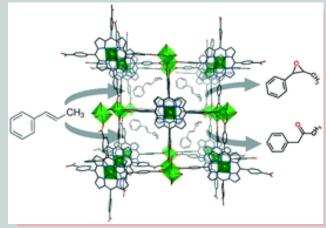
- Magnetoimpedance biosensor prototype for ferrogel detection. Galina V. Kurlyandskaya; Eduardo Fernández; A. P. Safronov; F. A. Blyakhman; Andrey Svalov; A. Burgoa Beitia; I. Beketov. Journal of Magnetism and Magnetic Materials, Volume 441, 650–655.
- Electrochemical performance of CuNCN for sodium ion batteries and comparison with ZnNCN and lithium ion batteries. Eguia-Barrio; E. Castillo-Martínez; F. Klein; R. Pinedo; Luis Lezama; J. Janek; P. Adelhelm; Teófilo Rojo. Journal of Power Sources, Volume 367, 130-137.
- Magnetic cellulose nanocrystal nanocomposites for the development of green functional materials. Erlantz Lizundia; Alberto Maceiras; José L. Vilas; Pedro Martins; S. Lanceros-Méndez. Carbohydrate Polymers, Volume 175, 425-432.
- 20. Influence of the sputtering pressure on the morphological features and electrical resistivity anisotropy of nanostructured titanium films. Paulo Pedrosa; Armando Ferreira; Jean-Marc Cote; N. Martin; Mohammad Arab Pour Yazdi; Alain Billard; S. Lanceros-Méndez; F. Vaz. Applied Surface Science, Volume 420, 681-690.
- Thermally-Triggered Crystal Dynamics and Permanent Porosity in the First Heptatungstate-Metalorganic Three-Dimensional Hybrid Framework. Jagoba Martin; Beñat Artetxe; Santiago Reinoso; Leire San Felices; Oscar Castillo; Garikoitz Beobide; José L. Vilas; Juan M. Gutiérrez-Zorrilla. Chemistry - A European Journal, Volume 23, 59.
- 22. Transformation behavior and inverse caloric effects in magnetic shape memory Ni44-xCuxCo6Mn39Sn11 ribbons. Wójcik; Wojciech Maziarz; M. J. Szczerba; M. Sikora; A. Zywczak; C. O. Aguilar-Ortiz; P. Álvarez-Alonso; E. Villa; H. Flores-Zuñiga; Eduard Cesari; J. Dutkiewicz; Volodymyr A. Chernenko. Journal of Alloys and Compounds, Volume 721, 172-181.
- 23. Polarized Neutron Study of Ni-Mn-Ga Alloys: Site-Specific Spin Density Affected by Martensitic Transformation. Patricia Lázpita; José Manuel Barandiarán; Jon Gutiérrez; C. Mondelli; A. Sozinov; Volodymyr A. Chernenko. Physical Review Letters, Volume 119, Issue 15.




Cu(II) and Zn(II) based phthalocyanines as hole selective layers for perovskite solar cells




Evidence of promising biological-pharmacological activities



Highly thermally stable heterogeneus catalysts



Human Mesenchymal Stem Cells



Marked Object Recognition Multitouch

Notable results

- 24. Motor current signature analysis for gearbox condition monitoring under transient speeds using wavelet analysis and dual-level time synchronous averaging. Iñaki Bravo-Imaz; Hossein Davari Ardakani; Zongchang Liu; Alfredo García-Arribas; Aitor Arnaiz; Jay Lee. Mechanical Systems and Signal Processing, 94, 73-84.
- 25. Free-volume effects on the thermomechanical performance of epoxy-SiO2 nanocomposites. Erlantz Lizundia; Iñaki Serna; Eneko Axpe; José L. Vilas. Journal of Applied Polymer Science, 134, 34.
- 26. Crystal Morphology Control of Synthetic Giniite by Alkaline Cations and pH Variations. Renato Gonçalves; Ricardo Martins; Carlos M. Costa; Stanislav Ferdov; S. Lanceros-Méndez. Crystal Growth & Design, Volume 10, 8, 849.
- 27. Thermal stability increase in metallic nanoparticlesloaded cellulose nanocrystal nanocomposites. U. Goikuria; Aitor Larrañaga; José L. Vilas; Erlantz Lizundia. Carbohydrate Polymers, Volume 171, 193-201.
- 28. Evidence of promising biological-pharmacological activities of the sertraline-based copper complex: (SerH(2))(2)[CuCl4]. Nancy Martini; Juliana E. Parente; María Eugenia Toledo; Graciela E. Escudero; Carlos H. Laino; Juan J. Martínez Medina; Gustavo A. Echeverría; Oscar E. Piro; Luis Lezama; Patricia A. M. Williams; Evelina G. Ferrer. Journal of Inorganic Biochemistry, Volume 174, 76-89.
- 29. Capture and separation of l-histidine through optimized zinc-decorated magnetic silica spheres. Vanessa F. Cardoso; V. Sebastian; Carlos J.R. Silva; Gabriela Botelho; S. Lanceros-Méndez. Acta Biomateralia, Volume 157, 48-55.
- Magnetization reversal in circular vortex dots of small radius. Maite Goiriena-Goikoetxea; K. Y. Guslienko; M. Rouco; Iñaki Orue; E. Berganza; M. Jaafar; A. Asenjo; María Luisa Fdez-Gubieda; L. Fernández Barquín; Alfredo García-Arribas. Nanoscale, Issue 31.
- 31. Membranes based on polymer miscibility for selective transport and separation of metallic ions. Djamila Zioui; Omar Arous; Nabil Mameri; H. Kerdjoudj; María San Sebastián; José L. Vilas; Joao Nunes-Pereira; S. Lanceros-Méndez. Journal of Hazardous Materials, 336, 188-194.

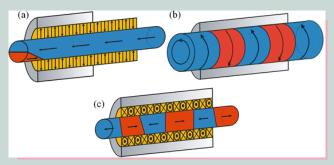
- 32. Size effects in the equivalent magnetic noise of layered Fe64Co17Si7B12/PVDF/Fe64Co17Si7B12 magnetoelectric sensors. Andoni Lasheras; Jon Gutiérrez; José Manuel Barandiarán. Sensors and Actuators A: Physical, Volume 263, 488-492.
- 33. Nanostructured ZnO in a Metglas/ZnO/Hemoglobin Modified Electrode to Detect the Oxidation of the Hemoglobin Simultaneously by Cyclic Voltammetry and Magnetoelastic Resonance. Ariane Sagasti; Nikolaos Bouropoulos; Dimitris Kouzoudis; Apostolos Panagiotopoulos; Emmanuel Topoglidis; Jon Gutiérrez. Materials, Volume 10, Issue 8.
- 34. Permalloy-Based Thin Film Structures: Magnetic Properties and the Giant Magnetoimpedance Effect in the Temperature Range Important for Biomedical Applications. A. Chlenova; Alexey A. Moiseev; Mikhail S. Derevyanko; Aleksandr V. Semirov; Vladimir N. Lepalovsky; Galina V. Kurlyandskaya. Sensors (MDPI), Volume 17, Issue 8.
- 35. Photocatalytic degradation of recalcitrant micropollutants by reusable Fe3O4/SiO2/TiO2 particles. Sara Teixeira; H. Mora; Lisa-Marie Blasse; P. M. Martins; S. A. C. Carabineiro; S. Lanceros-Méndez; Klaus Kühn; Gianaurelio Cuniberti. Journal of Photochemistry and Photobiology A: Chemistry, Volume 345, 27-35.
- 36. Tuning Sizes, Morphologies, and Magnetic Properties of Monocore Versus Multicore Iron Oxide Nanoparticles through the Controlled Addition of Water in the Polyol Synthesis. Gauvin Hemery; Anthony C. Keyes Jr; Eneko Garaio; Irati Rodrigo; José Ángel García; Fernando Plazaola; Elisabeth Garanger; Olivier Sandre. ACS Inorganic Chemistry, 56(14), pp 8232,8243.
- 37. Evaluation and optimization of the magnetoelectric response of CoFe2O4/poly(vinylidene fluoride) composite spheres by computer simulation. C. S. Lehmann; Nélson Pereira; S. Lanceros-Méndez; Pedro Martins. Composites Science and Technology, 146, 119-130.
- 38. Preparation of Poly(vinylidene fluoride) Lithium-Ion Battery Separators and Their Compatibilization with Ionic Liquid – A Green Solvent Approach. Carlos M. Costa; M. Henriques; Attila Gören; A. V. Machado; María Manuela Silva; S. Lanceros-Méndez. ChemistrySelect, Volume 2, Issue 19.

- The Influence of Copolymer Composition on PLGA/ nHA Scaffolds' Cytotoxicity and In Vitro Degradation.
 E. Díaz Tajada; Igor Puerto; Sylvie Ribeiro; S. Lanceros-Méndez; José Manuel Barandiarán. Nanomaterials, Volume 7, Issue 7, 173.
- 40. Magnetoelectric response on Terfenol-D/P(VDF-TrFE) two-phase composites. R. Brito-Pereira; Clarisse Ribeiro; S. Lanceros-Méndez; Pedro Martins. Composites Part B: Engineering, 120, 97-102.
- Architecture of Na-O-2 battery deposits revealed by transmission X-ray microscopy. Imanol Landa-Medrano; Andrea Sorrentino; Lorenzo Stievano; I. Ruiz de Larramendi; Eva Pereiro; Luis Lezama; Teófilo Rojo; Dino Tonti. Nano Energy, 37, 224-231.
- 42. Kinetic study of thermal degradation of chitosan as a function of deacetylation degree. M. A. Gámiz-González; Daniela María Correia; S. Lanceros-Méndez; V. Sencadas; J. L. Gómez Ribelles; A. Vidaurre. Carbohydrate Polymers, 167, 52-58.
- 43. Surfactant-assisted production of TbCu2 nanoparticles. M. de la Fuente Rodríguez; J. I. Espeso; J. A. González; J. Rodríguez Fernández; D. P. Rojas; L Rodríguez Fernández; Alfredo García-Arribas; María Luisa Fdez-Gubieda; C. Echevarria-Bonet; É. A. Périgo; A. Michels; L. Fernández Barquín. Journal of Nanoparticle Research, Volume 19, 7, 231.
- Cellulose-based magnetoelectric composites. Yan Zong; T. Zheng; Pedro Martins; S. Lanceros-Méndez; Zhilian Yue; M. J. Higgins. Nature Communications, Volume 8, 38.
- 45. Thermal, structural and degradation properties of an aromatic-aliphatic polyester built through ringopening polymerization. Erlantz Lizundia; Vishalkumar A. Makwana; Aitor Larrañaga; José L. Vilas; Michael P. Shaver. Polymer Chemistry, 8, 22, 3530-3538.
- 46. Nanostructured materials for magnetic biosensing. Galina V. Kurlyandskaya; Dmitriy S. Portnov; I. Beketov; Aitor Larrañaga; A. P. Safronov; Iñaki Orue; A. I. Medvedev; A. A. Chlenova; Maria B. Sanchez-Ilarduya; Ana Martínez-Amesti; Andrey Svalov. BBA - Biochimica et Biophysica Acta, Volume 1861, Issue 6, 1494-1506.
- 47. Influence of the bacterial growth phase on the


magnetic properties of magnetosomes synthesized by Magnetospirillum gryphiswaldense. Lourdes Marcano; Ana García-Prieto; D. Muñoz; L. Fernández Barquín; Iñaki Orue; Javier Alonso; Alicia Muela; María Luisa Fdez-Gubieda. BBA - Biochimica et Biophysica Acta, In Press.

- 48. High temperature Ni45Co5Mn25 ? xFexGa20Cu5 ferromagnetic shape memory alloys. Anabel Pérez Checa; J. Feuchtwanger; D. Musiienko; A. Sozinov; José Manuel Barandiarán; K. Ullakko; Volodymyr A. Chernenko. Scripta Materialia, 134, 119-122.
- 49. Metallic Glass/PVDF Magnetoelectric Laminates for Resonant Sensors and Actuators: A Review. Jon Gutiérrez; Andoni Lasheras; Pedro Martins; Nélson Pereira; José Manuel Barandiarán; S. Lanceros-Méndez. Sensors (MDPI), 17(6), 1251.
- 50. Fabrication and Characterization of High-Performance Polymer-Based Magnetoelectric DC Magnetic Field Sensors Devices. S. Reis; N. Castro; M. P. Silva; Victor Correia; J. G. Rocha; Pedro Martins; S. Lanceros-Méndez. IEEE Transactions on Industrial Electronics, 64, 6, 4928-4934.
- 51. Iron Oxide Nanospheres and Nanocubes for Magnetic Hyperthermia Therapy: A Comparative Study. Zohreh Nemati Porshokouh; Raja Das; Javier Alonso; E. Clements; Manh-Huong Phan; Hariharan Srikanth. Journal of Electronic Materials, 46, 6, 3764-3769.
- 52. Martensitic transformation in NiMnGa/Si bimorph nanoactuators with ultra-low hysteresis. Franziska Lambrecht; N. Sagardiluz; M. Gueltig; Iván Rodríguez Aseguinolaza; Volodymyr A. Chernenko; Manfred Kohl. Applied Physics Letters, 110, 213104.
- 53. Magnetic and nonmagnetic contributions to the heat capacity of metamagnetic shape memory alloy. Anna Kosogor; José Manuel Barandiarán; Victor A L'vov; J. Rodríguez Fernández; Volodymyr A. Chernenko. Journal of Applied Physics, 121, 183901.
- 54. Polyurethane based organic macromolecular contrast agents (PU-ORCAs) for magnetic resonance imaging. Sofiem Garmendia; Daniele Mantione; Silvia Alonsode Castro; Coralie Jehanno; Luis Lezama; James L. Hedrick; David Mecerreyes; Luca Salassa; Haritz Sardon. Polymer Chemistry, Volumen 8, 17, 2693-2701.


- 55. Sn-119 Mossbauer spectroscopy for assessing the local stress and defect state towards the tuning of Ni-Mn-Sn alloys. Iraultza Unzueta; J. López-García; Sánchez-Alarcos, V.; Recarte, V.; Perez-Landazabal, J. I.; Jose A. Rodríguez-Velamazán; José S. Garitaonandia; José Ángel García; Fernando Plazaola. Applied Physics Letters, Volume 110, Issue 18.
- 56. Relationship between nano-architectured Ti1?xCux thin film and electrical resistivity for resistance temperature detectors. Armando Ferreira; J. Borges; C. Lopes; M. S. Rodrigues; S. Lanceros-Méndez; F. Vaz. Journal of Materials Science, Volume 52, Issue 9, pp 4878–4885.
- 57. Aluminum Alkali Metalate Derivatives: Factors Driving the Final Nuclearity in the Crystal Form. M. Teresa Muñoz; Gotzone Barandika; Begoña Bazán; Tomás Cuenca; Marta E.G. Mosquera. European Journal of Inorganic Chemistry, Volume 2017, Issue 13, 1994-2001.
- 58. Thin-Film Magnetoimpedance Structures onto Flexible Substrates as Deformation Sensors. Alfredo García-Arribas; Lander Combarro; Maite Goiriena-Goikoetxea; Galina V. Kurlyandskaya; Andrey Svalov; Eduardo Fernández; Iñaki Orue; J. Feuchtwanger. IEEE Transactions on Magnetics, PP, 99, 1-1.
- 59. Magnetoimpedance Sensitive Elements Based on CuBe/ FeCoNi Electroplated Wires in Single and Double Wire Configurations. Galina V. Kurlyandskaya; R. El Kammouni; S. O. Volchkov; S. V. Shcherbinin; Aitor Larrañaga. IEEE Transactions on Magnetics, Volume 53, Issue 4.
- 60. Magnetoelastic Resonators for Highly Specific Chemical and Biological Detection: A Critical Study. Ariane Sagasti; Jon Gutiérrez; María San Sebastián; José Manuel Barandiarán. IEEE Transactions on Magnetics, Volume 53, Issue 4.
- 61. Piezoresistive Polymer-Based Materials for Real-Time Assessment of the Stump/Socket Interface Pressure in Lower Limb Amputees. Armando Ferreira; Victor Correia; Emilia Mendes; C. Lopes; F. Vaz; S. Lanceros-Méndez. IEEE Sensors Journal, Volume 17, Issue 7.
- 62. 62 Development of water-based printable piezoresistive sensors for large strain applications. B.F. Gonçalves; Juliana Oliveira; Pedro Costa; Victor Correia; Pedro Martins; Gabriela Botelho; S. Lanceros-Méndez. Composites Part B: Engineering, Volume 112, 344-352.




Soft Ferromagnetic Microwires with Excellent Inductive



Nanostructured ZnO in a MetglasZnO Hemoglobin




Physico-Chemical and Electrochemical Properties



Scalable synthetic method for SOFC compounds

Notable results

- 63. Cationic Mn2+/H+ exchange leading a slow solid-state transformation of a 2D porphyrinic network at ambient conditions. Eder Amayuelas; Arkaitz Fidalgo-Marijuan; Begoña Bazán; Miren-Karmele Urtiaga; Gotzone Barandika; Luis Lezama; María Isabel Arriortua. Journal of Solid State Chemistry, Volume 247, 161-167.
- 64. Nanodiamonds/poly(vinylidene fluoride) composites for tissue engineering applications. Joao Nunes-Pereira;
 A. R. Silva; Clarisse Ribeiro; S. A. C. Carabineiro; J.G. Buijnsters; S. Lanceros-Méndez. Composites Part B: Engineering, Volume 111, 37-44.
- Local probing of magnetoelectric properties of PVDF/ Fe3O4 electrospun nanofibers by piezoresponse force microscopy. T. Zheng; Zhilian Yue; Gordon G. Wallace; Yi Du; Pedro Martins; S. Lanceros-Méndez; M. J. Higgins. Nanotechnology, Volume 28, Number 6.
- 66. Comparative study of magnetic and magnetoimpedance properties of CoFeSiB-based amorphous ribbons of the same geometry with Mo or W additions. Z. Lotfollahi; Alfredo García-Arribas; A. Amirazabadizadeh; Iñaki Orue; Galina V. Kurlyandskaya. Journal of Alloys and Compounds, Volume 693, 767-776.
- 67. Synthesis and improved electrochemical performance of LiMn2- xGdxO4 based cathodes. Pura Ram; Attila Gören; Stanislav Ferdov; María Manuela Silva; Ganpat Choudhary; Rahul Singhal; Carlos M. Costa; Rakesh K. Sharma; S. Lanceros-Méndez. Solid State Ionics, Volume 300, 18-25.
- 68. Wide-Range Magnetoelectric Response on Hybrid Polymer Composites Based on Filler Type and Content. Pedro Martins; M. Silva; S. Reis; Nélson Pereira; Harvey Amorín; S. Lanceros-Méndez. Polymers, Volume 9, Issue 2.
- Conventional and inverse elastocaloric effect in Ni-Fe-Ga and Ni-Mn-Sn ribbons. P. Álvarez-Alonso; C. O. Aguilar-Ortiz; E. Villa; A. Nespoli; H. Flores-Zuñiga; Volodymyr A. Chernenko. Scripta Materialia, 128, 36-40.
- 70. Effect of nanoparticles-induced hyperthermia over enzymatic serum activity and metabolites in liver parenchyma . Herrero de la Parte, Borja; Garcia-Alonso, Ignacio; Irazola, Mireia; Etxebarria-Loizate, N; Garaio, Eneko; Rodrigo Arrizabalaga, Irati; Chaoui-El-Kaid, T; J. Aguayo, F; Saiz-López, A; J.



Relevant publications

Echevarría-Uraga, J.. Conference: Conference: 22nd Congress of the Spanish Society for Surgical Research (SEIQ), At Cáceres

- 71. In situ measurements of free volume during recovery process of a shape memory polymer. N. García-Huete; Eneko Axpe; J.M. Cuevas; David Mérida; J.M. Laza; José Ángel García; José L. Vilas; Fernando Plazaola; Luis M. León. Polymer, 109, 66-70.
- 72. Antiferromagnetic coupling between martensitic twin variants observed by magnetic resonance in Ni-Mn-Sn-Co films. Golub, V.; Victor A. L'vov; Iván Rodríguez Aseguinolaza; Salyuk, O. Y.; D. Popadiuk; Y. Kharlan; G. N. Kakazei; J. P. Araujo; José Manuel Barandiarán; Volodymyr A. Chernenko. Physical Review B, 95, 024422.
- 73. Branched and ionic ?-Cyclodextrins multilayer assembling onto polyacrylonitrile membranes for removal and controlled release of triclosan. Leyre Pérez-Álvarez; Janire Matas. Janire Matas; F. Gómez-Galván; Leire Ruiz-Rubio; Luis M. León; José L. Vilas. Carbohydrate Polymers, Volume 156, 143-151.
- 74. Nanostructuring as a procedure to control the field dependence of the magnetocaloric effect. D. Doblas; L. M. Moreno Ramírez; V. Franco; A. Conde; Andrey Svalov; Galina V. Kurlyandskaya. Materials & Design, 114, 214-219.
- 75. Cyclic temperature dependence of electrical conductivity in polyanilines as a function of the dopant and synthesis method. Laura Horta-Romarís; María-José Abad; M. Victoria González-Rodríguez; Aurora Lasagabáster; Pedro Costa; S. Lanceros-Méndez. Materials & Design, 114, 288-296.
- 76. Effect of Nb and Cu on the crystallization behavior of under-stoichiometric Nd–Fe–B alloys. Daniel Salazar-Jaramillo; Andrés Martín Cid; Rajasekhar Madugundo; José S. Garitaonandia; José Manuel Barandiarán; George C. Hadjipanayis. Journal of Physics D: Applied Physics, 50, 015305.
- 77. Mild hydrothermal synthesis and crystal morphology control of LiFePO4 by lithium nitrate. Ricardo Martins; Renato Gonçalves; Carlos M. Costa; Stanislav Ferdov; S. Lanceros-Méndez. Nano-Structures & Nano-Objects, Volume 11, 82-87.

- 78. Synthesis, Properties, and Applications of Multifunctional Magnetic Nanostructures. Vidyadhar Singh; Rajasekhar Madugundo; Anil Annadi; Biswanath Bhoi; K. Devi Chandrasekhar; Murtaza Bohra. Journal of Nanomaterials, Volume 2017 Art. 2638715.
- Thermal analysis of lithium-ion batteries with square frame geometries by theoretical simulations. D. Miranda; F. Miranda; Carlos M. Costa; A. M Almeida; S. Lanceros-Méndez. AIP Conference Proceedings, Volume 1863, 440005.
- Chapter 3 Metamorphic biomaterials. V. F. Cardoso Clarisse Ribeiro Senentxu Lanceros-Mendez. Bioinspired Materials for Medical Applications
- 81. Temperature and frequency dependence of the dielectric and piezoelectric response of P(VDF-TRFE)/ COFE2O4 magnetoelectric composites. Š. Svirskas, J. Belovickis, D. Šemeliovas, P. Martins, S. Lanceros-Méndez, J. Banys. Lithuanian Journal Of Physics
- 82. Effects of coating spherical iron oxide nanoparticles. Irena Milosevic; Laurence Motte; Bachir Aoun; Tao Li; Ren, Y; Cheng-Jun Sun; Marie-Louise Saboungi. BBA
 Biochimica et Biophysica Acta, 1861, 1, 3621-3626.
- 83. Disclosure of Double Exchange Bias Effect in Chromium (III) Oxide Nanoparticles . N. Rinaldi-Montes P. Gorría A. B. Fuertes D. Martínez-Blanco Luca Olivi I Puente-Orench Javier Alonso M. H. Phan H. Srikanth Xavi Marti J. A. Blanco. IEEE Transactions on Magnetics, Volume: PP, Issue: 99, 1-1
- 84. Intra-particle chemical homogeneity determining the exchange coupling in palladium-iron nanoparticles. Idoia Castellanos-Rubio; Maite Insausti; Izaskun Gil de Muro; D. Carolina Arias-Duque; Juan Carlos Hernández-Garrido; Luis Lezama. Journal of Applied Physics, Volume 121, Issue 8.

Book Chapters

- 1 Chapter 6 on Magnetoelectric Polymer Based Composites, Fundamentals and Applications: High-Temperature Polymers for Magnetoelectric Applications. Alberto Maceiras Martínez José Luis Vilas Luis Manuel León. Wiley-VCH, 2017, 225-253.
- 2. 2 Soft Ferromagnetic Microwires with Excellent Inductive Heating Properties for Clinical Hyperthermia Applications. Rupin Singh Javier Alonso Jagannath Devkota Manh-Huong Phan. High Performance Soft Magnetic Materials, 2017, 252, 151-167
- 3. 3 Printed Batteries: Materials, Technologies and Applications. Senentxu Lanceros-Mendez C. M. Costa. Wiley-VCH, 2017, 978-1-119-28742-1.
- 4 Magnetoelectric Polymer Based Composites: Fundamentals and Applications. Senentxu Lanceros-Mendez P. Martins (Editors) Wiley-VCH, 2017, 978-3-527-34127-6.
- 5 Chapter 3a; "Types of Polymer-Based Magentoelectric Materials: Laminates" Maro Silva, P. Martins and S. Lanceros-Mendez; in "Magnetoelectric Polymer-Based Composites: Fundamentals and Applications" (ISBN 978-3-527-34127-6), Wiley, P. Martins and S. Lanceros-Mendez, Editor; published June 2017.
- 6 Chapter 4; "Low-Dimensional Polymer-Based Magnetoelectric Structures" Renato Golçalves, P. Martins and S. Lanceros-Mendez; in "Magnetoelectric Polymer-Based Composites: Fundamentals and Applications" (ISBN 978-3-527-34127-6), Wiley, P. Martins and S. Lanceros-Mendez, Editor; published June 2017
- 7 Chapter 6a; "Applications of Polymer-Based Magnetoelectric Materials: Sensors, Actuators, Antennas and Memories" Silvia reis, Marco Silva, P. Martins and S. Lanceros-Mendez; in "Magnetoelectric Polymer-Based Composites: Fundamentals and Applications " (ISBN 978-3-527-34127-6), Wiley, P. Martins and S. Lanceros-Mendez, Editor; published June 2017
- 8 Chapter 7; "Open Questions, Challenges, and Perspectives" P. Martins and S. Lanceros-Mendez; in "Magnetoelectric Polymer-Based Composites: Fundamentals and Applications" (ISBN 978-3-527-34127-6), Wiley, P. Martins and S. Lanceros-Mendez, Editor; published June 2017.

- 9 Thin-Film Magneto-Impedance Sensors, in Magnetic Sensors - Development Trends and Applications. A. García-Arribas, E. Fernández and D. de Cos. Dr. Aktham Asfour (Ed.) InTech (2017), DOI: 10.5772/intechopen.70084. Open Access: https:// www.intechopen.com/books/magnetic-sensorsdevelopment-trends-and-applications/thin-filmmagneto-impedance-sensors.
- 10 Chapter 9, "Electrospun Polymeric Smart Materials for Tissue Engineering Applications" S. Ribeiro, D.M. Correia, C. Ribeiro, and S. Lanceros-Méndez, in J. Almodovar (ed.), Electrospun Biomaterials and Related Technologies, pp 251-282 Springer International Publishing AG 2017, DOI 10.1007/978-3-319-70049-6_9.
- 11 Chapter 8; "Electroactive polymers as actuators";
 Y. Bar-Cohen, V. Cardoso, C. Ribeiro, S. Lanceros-Méndez; in "Advanced Piezoelectric Materials, Science and Technology", 2nd Edition; Ed. Kenji Uchino; Woodhead Publishing, Elsevier (ISBN: 9780081021354); 2017.
- 12 Chapter 3; "Metamorphic biomaterials" V.F. Cardoso, C. Ribeiro, S. Lanceros-Mendez in "Bioinspired Materials for Medical Applications" (ISBN: 978-0-08-100741-9) Ed. L. Rodrigues and M. Mota; Woodhead Publishing Series in Biomaterials, Elsevier; 2017

Patents

One patent has been registered in 2017 in the field of advanced functional materials:

Title: "Método de fabricación de una lámina de polifluoruro de vinilideno en fase beta y lámina tridimensional de polifluoruro de vinilideno en fase beta"; Application number: EP16382552.4





BCMaterials Activity Report 2017





